MONTREIGN

Template for Item VIII.A.4. - Financial projections for first 10 years

Average Case - No Competition

I. Submit 10-year projections, starting from date of opening: Projected Opening Date (mm/dd/yyyy): 01/01/2017

PLEASE FILL IN LIGHT GREY SHADED CELLS.
PLEASE FILL OUT DEPARTMENTAL INCOME STATEMENTS FIRST AS THEY WILL FEED INTO SUMMARY INCOME STATEMENT.
FOR LINE ITEMS MARKED "OTHER," PLEASE USE THE COMMENT SPACE TO THE RIGHT TO DESCRIBE IN DETAIL WHAT IS CONTAINED IN THAT LINE ITEM.
ALL COSTS OR DEDUCTIONS SHOULD BE ENTERED AS NEGATIVE NUMBERS. SUCH ROWS BEGIN WITH THE WORD "LESS."
IN ADDITION TO COMPLETING THIS WORKSHEET, THE APPLICANT SHALL PROVIDE (IN THE ASSUMPTIONS SECTION) A DETAILED DESCRIPTION OF ALL ASSUMPTIONS RELEVANT TO THE PROJECTED FINANCIAL INFORMATION PROVIDED HEREIN.

- PLEASE DO NOT ADD OR DELETE ROWS OR COLUMNS.

SECTIONS TO BE FILLED OUT:

I. Instructions II. Departmental Income Statements

III. Summary Debt Schedule
IV. Statement of Income V. Balance Sheet VI. Statement of Cash Flow VII. Assumptions

DEPARTMENTAL INCOME STATEMENTS - AVERAGE-CASE BASIS
20) Year 5 (2021) Year 6 (2022) Year 7 (2023) Year 8 (2024) Year 9 (2025) Year 1 (2017) Year 2 (2018) Year 3 (2019) Year 4 (2020) Year 10 (2026) Comments CASINO DEPARTMENT
CASINO REVENUE
House Banked Table Games Slot/Electronic gaming machines Other / Non-House Banked Games (Poker, etc) Complementary Sales
TOTAL CASINO GROSS REVENUE Less: Cost of sales GROSS MARGIN **CASINO EXPENSES** Commissions Gaming taxes and licenses Preferred guest expenses Payroll - Officers Payroll - Other Employees
Payroll - Related (Taxes, Benefits, etc.) Other (Specify)
TOTAL CASINO EXPENSES TOTAL CASINO INCOME HOTEL DEPARTMENT HOTEL REVENUE Room Sales Complementary Rooms
TOTAL HOTEL GROSS REVENUE Less: Cost of sales **GROSS MARGIN HOTEL EXPENSES** Payroll - Officers Payroll - Other Employees
Payroll - Related (Taxes, Benefits, etc.) Other (Specify)
TOTAL HOTEL EXPENSES TOTAL HOTEL INCOME FOOD DEPARTMENT FOOD REVENUE **Total Sales** Complementary Sales TOTAL FOOD GROSS REVENUE Less: Cost of sales **GROSS MARGIN FOOD EXPENSES** Payroll - Officers Payroll - Other Employees Payroll - Related (Taxes, Benefits, etc.) Other (Specify) TOTAL FOOD EXPENSES TOTAL FOOD INCOME BEVERAGE DEPARTMENT BEVERAGE REVENUE **Total Sales** Complementary Sales TOTAL BEVERAGE GROSS REVENUE Less: Cost of sales **GROSS MARGIN BEVERAGE EXPENSES** Payroll - Officers Payroll - Other Employees Payroll - Related (Taxes, Benefits, etc.) Other (Specify) TOTAL BEVERAGE EXPENSES TOTAL BEVERAGE INCOME



DEPARMENTAL INCOME STATEMENTS - AVERAGE-CASE BASIS (CONT.)
Year 4 (2020) Year 5 (2021) Year 6 (2022) Year 7 (2023) Year 8 (2024) Year 9 (2025) Year 10 (2026) Comments Year 1 (2017) Year 2 (2018) Year 3 (2019) CONVENTION DEPARTMENT REVENUE Total Sales Complementary Sales
TOTAL CONVENTION GROSS REVENUE Less: Cost of sales GROSS MARGIN **CONVENTION EXPENSES** Payroll - Officers Payroll - Officers
Payroll - Other Employees
Payroll - Related (Taxes, Benefits, etc.)
Other (Specify)
TOTAL CONVENTION EXPENSES TOTAL CONVENTION INCOME ENTERTAINMENT DEPARTMENT
ENTERTAINMENT REVENUE
Total Sales Complementary Sales
TOTAL ENTERTAINMENT GROSS REVENUE Less: Cost of sales GROSS MARGIN **ENTERTAINMENT EXPENSES** Payroll - Officers Payroll - Officers
Payroll - Other Employees
Payroll - Related (Taxes, Benefits, etc.)
Other (Specify)
TOTAL ENTERTAINMENT EXPENSES TOTAL ENTERTAINMENT INCOME RETAIL DEPARTMENT RETAIL REVENUE Total Sales Complementary Sales
TOTAL RETAIL GROSS REVENUE Less: Cost of sales GROSS MARGIN **RETAIL EXPENSES** Payroll - Officers Payroll - Officers
Payroll - Other Employees
Payroll - Related (Taxes, Benefits, etc.)
Other (Specify)
TOTAL RETAIL EXPENSES TOTAL RETAIL INCOME OTHER DEPARTMENTAL INCOME (please specify)
(E.G. CHECK CASHING, ATM FEES & LEASED OUTLETS, OTHER REVENUE (Golf and ATM) Total Sales Complementary Sales
TOTAL OTHER GROSS REVENUE Less: Cost of sales GROSS MARGIN OTHER EXPENSES Payroll - Officers Payroll - Officers
Payroll - Other Employees
Payroll - Related (Taxes, Benefits, etc.)
Other (Specify)
TOTAL OTHER EXPENSES TOTAL OTHER DEPARTMENTAL INCOME




RESORT CASINO
 SUMMARY DEBT SCHEDULE - AVERAGE-CASE BASIS

 Year 5 (2021)
 Year 6 (2022)
 Year 7 (2023)
 Year 8 (2024)
 Year 9 (2025)
 Year 10 (2026)
 Comments
 Year 1 (2017) Year 2 (2018) Year 3 (2019) Year 4 (2020) **DEBT 1: First Lien Senior Secured Term Loan** Principal Balance (\$) Annual Cash Rate (%) Annual PIK Rate (%)
Annual Amortization (\$)
Total Cash Interest (\$)
Total PIK Interest (\$) DEBT 2: Second Lien Senior Secured Term Loan
Principal Balance (\$)
Annual Cash Rate (%)
Annual Ak Rate (%) Annual Amortization (\$)
Total Cash Interest (\$)
Total PIK Interest (\$) Principal Balance (\$)
Annual Cash Rate (%)
Annual PIK Rate (%)
Annual Amortization (\$)
Total Cash Interest (\$)
Total PIK Interest (\$) DEBT 4: Principal Balance (\$)
Annual Cash Rate (%) Annual PIK Rate (%)
Annual Amortization (\$) Total Cash Interest (\$)
Total PIK Interest (\$) DEBT 5: Principal Balance (\$) Annual Cash Rate (%) Annual PIK Rate (%)
Annual Amortization (\$)
Total Cash Interest (\$) Total PIK Interest (\$) TOTAL DEBT PRINCIPAL BALANCE TOTAL DEBT AMORTIZATION TOTAL CASH INTEREST TOTAL PIK INTEREST SUMMARY RATIOS Total Debt / EBITDA EBITDA / Cash Interest EBITDA / Total Interest (EBITDA - Capex) / Cash Interest (EBITDA - Capex) / Total Interest STATEMENT OF INCOME - AVERAGE-CASE BASIS Year 5 (2021) Year 6 (2022) Year 7 (2023) IV. Year 1 (2017) Year 2 (2018) Year 3 (2019) Year 4 (2020) Year 8 (2024) Year 9 (2025) Year 10 (2026) Comments SUMMARY INCOME STATEMENT REVENUE (from Departmental Section) Casino Hotel Food Beverage Convention Entertainment Retail Other (Specify) Gross Revenues Less: Complimentaries (from Departmental Section) Net Revenues Cost of Sales (from Departmental Section) Departmental Expenses (from Departmental Section) Bad Debt Expense General and Administrative Expenditures: Advertising and Promotion
Payroll - Officers (THIS IS G&A PAYROLL) Payroll - Related (Taxes, Benefits, etc.) Rent or Lease Taxes (Non-Gaming) **Utilities** Other (Specify) Total General and Administrative Expenditures: **EBITDA** Less: Depreciation and Amortization

Less: Interest Expense
Net Income Before Federal Income Tax Less: Taxes Net Income After Federal Income Tax FREE CASH FLOW BRIDGE EBITDA (from above) Less: Capital Expenditures Less: Increase in Net Working Capital Less: Cash Taxes Less: Cash Interest Paid
Less: Other Changes in Free Cash Flow (Specify) Free Cash Flow

MONTREIGN





VII.
Case Selection 1

CASINO PROJECT MODEL
Operating Assumptions

Operating Assumptions			Operating				
_	Year 1 Year 2	Year 3 Year 4	Operating Year 5 Year 6	Year 7 Year 8	Year 9 Year 10	<u> </u>	
OPERATING CONTROL PANEL							
Case							
No Competition - Average Case No Competition - High Case							
No Competition - Low Case PATRONAGE ASSUMPTIONS							
Slots - Win / Player							
Active Case No Competition - Average Case							
No Competition - High Case No Competition - Low Case							
Tables - Win / Player							
Active Case No Competition - Average Case							
No Competition - High Case No Competition - Low Case							
HOLD ASSUMPTIONS							
Slots Active Case							
No Competition - Average Case No Competition - High Case							
No Competition - Low Case							
Tables Active Case							
No Competition - Average Case							
No Competition - High Case No Competition - Low Case							
CUSTOMER DATABASE GROWTH ASSUMPTIONS							
Customer Database Active Case							
No Competition - Average Case No Competition - High Case							
No Competition - Low Case Customer Database - Growth %							
Customer Database - Growth % Active Case No Competition - Average Case							
No Competition - Average Case No Competition - High Case No Competition - Low Case							
REVENUE ASSUMPTIONS							
SLOTS							
Number of Machines							
Active Case No Competition - Average Case							
No Competition - High Case No Competition - Low Case							
WPUPD Active Case							
No Competition - Average Case No Competition - High Case							
No Competition - Low Case							
Increase in WPUPD per year Active Case							
No Competition - Average Case No Competition - High Case							
No Competition - Low Case							
Days per Year Active Case							
No Competition - Average Case No Competition - High Case							
No Competition - Low Case TABLES - MAIN FLOOR							
Number of Tables - Blackjack							
Active Case No Competition - Average Case							
No Competition - High Case No Competition - Low Case							
Number of Tables - Single Deck Blackjack							
Active Case No Competition - Average Case							
No Competition - High Case No Competition - Low Case							
Number of Tables - Spanish 21 Active Case							
No Competition - Average Case No Competition - High Case							
No Competition - Low Case							
Number of Tables - Roulette Active Case							
No Competition - Average Case No Competition - High Case							
No Competition - Low Case							
Number of Tables - Craps Active Case No Competition - Average Case							
No Competition - Average Case No Competition - High Case No Competition - Low Case							
Number of Tables - 4 Card Poker							
Active Case No Competition - Average Case							
No Competition - High Case No Competition - Low Case							
Number of Tables - 2 Card Poker							
Active Case No Competition - Average Case No Competition - High Case							
No Competition - High Case No Competition - Low Case							
Number of Tables - Let it Ride Active Case							
No Competition - Average Case No Competition - High Case							
No Competition - Low Case							
Number of Tables - Big 6 Active Case							
No Competition - Average Case No Competition - High Case No Competition - Low Case							
No Competition - Low Case WPTPD							
Active Case No Competition - Average Case							
No Competition - Average Case No Competition - High Case No Competition - Low Case							
•							



					Operating					
	Year 1	Year 2	Year 3	Year 4	Year 5 Year 6	Year 7	Year 8	Year 9	Year 10	<u> </u>
rease in WPTPD per year ive Case										
Competition - Average Case Competition - High Case										
Competition - Low Case										
ys per Year ive Case										
Competition - Average Case Competition - High Case										
Competition - Low Case										
BLES - HIGH LIMIT										
mber of Tables - Baccarat ive Case										
Competition - Average Case Competition - High Case										
Competition - Low Case										
mber of Tables - Roulette ive Case										
Competition - Average Case										
Competition - High Case Competition - Low Case										
mber of Tables - Blackjack										
ive Case Competition - Average Case										
Competition - High Case Competition - Low Case										
PTPD										
ive Case Competition - Average Case										
Competition - High Case Competition - Low Case										
rease in WPTPD per year										
ive Case Competition - Average Case										
Competition - High Case										
Competition - Low Case										
vs per Year ive Case										
Competition - Average Case Competition - High Case										
Competition - Low Case										
BLES - ASIAN										
mber of Tables ive Case										
Competition - Average Case Competition - High Case										
Competition - Low Case										
PTPD ive Case										
Competition - Average Case										
Competition - High Case Competition - Low Case										
rease in WPTPD per year										
ive Case Competition - Average Case										
Competition - High Case Competition - Low Case										
ys per Year										
ive Case Competition - Average Case										
Competition - High Case Competition - Low Case										
TEL										
mber of Rooms										
ive Case Competition - Average Case										
Competition - High Case Competition - Low Case										
cupancy										
ive Case										
Competition - Average Case Competition - High Case										
Competition - Low Case										
R ive Case										
Competition - Average Case Competition - High Case										
Competition - Low Case										
rease in ADR per year ive Case										
Competition - Average Case Competition - High Case										
Competition - Low Case										
cellaneous Revenues as % of Room Revenues ive Case										
Competition - Average Case Competition - High Case										
Competition - High Case Competition - Low Case										
EAKHOUSE										
ats										
ive Case Competition - Average Case										
Competition - High Case Competition - Low Case										
erage Daily Turn										
ive Case Competition - Average Case										
Competition - High Case Competition - Low Case										
rs Open per Week										
ve Case Competition - Average Case										
Competition - High Case										
Competition - Low Case										
erage Guest Check ive Case										
Competition - Average Case Competition - High Case										
Competition - Low Case										
rease in Guest Check per year ive Case										
rease in Guest Check per year ive Case Competition - Average Case Competition - High Case Competition - Low Case										



CASINO PROJECT MODEL Operating Assumptions					
		Operating		<u> </u>	
	Year 1 Year 2 Year 3	Year 4 Year 5 Year 6	Year 7 Year 8	Year 9 Year 10	
% Food Active Case					
No Competition - Average Case					
No Competition - High Case No Competition - Low Case					
% Beverage Active Case					
No Competition - Average Case No Competition - High Case					
No Competition - Low Case					
STEAKHOUSE BAR					
Revenue					
Active Case No Competition - Average Case					
No Competition - High Case					
No Competition - Low Case					
Increase in Guest Check per year Active Case					
No Competition - Average Case					
No Competition - High Case No Competition - Low Case					
% Food					
Active Case					
No Competition - Average Case No Competition - High Case					
No Competition - Low Case					
% Beverage					
Active Case No Competition - Average Case					
No Competition - High Case No Competition - Low Case					
BUFFET (FOOD COURT IN WITH COMPETITION CASES)					
Seats Active Case					
No Competition - Average Case					
No Competition - High Case No Competition - Low Case					
Average Daily Turn					
Active Case					
No Competition - Average Case No Competition - High Case					
No Competition - Low Case					
Days Open per Week Active Case					
No Competition - Average Case					
No Competition - High Case No Competition - Low Case					
Average Guest Check					
Active Case					
No Competition - Average Case No Competition - High Case					
No Competition - Low Case					
Increase in Guest Check per year Active Case					
No Competition - Average Case					
No Competition - High Case No Competition - Low Case					
% Food					
Active Case No Competition - Average Case					
No Competition - High Case					
No Competition - Low Case					
% Beverage Active Case					
No Competition - Average Case No Competition - High Case					
No Competition - Low Case					
24 HOUR COFFEE SHOP					
Seats					
Active Case No Competition - Average Case					
No Competition - High Case No Competition - Low Case					
Average Daily Turn Active Case					
No Competition - Average Case No Competition - High Case					
No Competition - Low Case					
Days Open per Week					
Active Case No Competition - Average Case					
No Competition - High Case No Competition - Low Case					
Average Guest Check Active Case					
No Competition - Average Case No Competition - High Case					
No Competition - Low Case					
Increase in Guest Check per year Active Case					
No Competition - Average Case					_
No Competition - High Case No Competition - Low Case					
% Food					
Active Case No Competition - Average Case					
No Competition - High Case					
No Competition - Low Case					
% Beverage Active Case					
No Competition - Average Case					
No Competition - High Case No Competition - Low Case					
SPORTS BAR / HIGH ENERGY BAR					
Seats					
Active Case					
No Competition - Average Case No Competition - High Case					
No Competition - Low Case					
Average Daily Turn Active Case					
No Competition - Average Case					
No Competition - High Case No Competition - Low Case					



Operating Assumptions	Operating Year 1 Year 2 Year 3 Year 4 Year 5 Year 6 Year 7 Year 8 Year 9 Year 10	
Days Open per Week		
Active Case No Competition - Average Case		
No Competition - High Case No Competition - Low Case		
Average Guest Check Active Case		
No Competition - Average Case No Competition - High Case		
No Competition - Low Case		
Increase in Guest Check per year Active Case		
No Competition - Average Case No Competition - High Case		
No Competition - Low Case % Food		
Active Case No Competition - Average Case		
No Competition - High Case No Competition - Low Case		
% Beverage		
Active Case No Competition - Average Case		
No Competition - High Case No Competition - Low Case		
GRAB 'N' GO		
Annual Covers Active Case		
No Competition - Average Case No Competition - High Case		
No Competition - Low Case		
Active Case		
No Competition - Average Case No Competition - High Case No Competition - Low Case		
Increase in Guest Check per year		
Active Case No Competition - Average Case		
No Competition - High Case No Competition - Low Case		
% Food		
Active Case No Competition - Average Case		
No Competition - High Case No Competition - Low Case		
% Beverage Active Case		
No Competition - Average Case No Competition - High Case		
No Competition - Low Case		
EVENT / CONFERENCE ROOM		
Number of Annual Events Active Case No Competition - Average Case		
No Competition - High Case No Competition - Low Case		
Value per Event		
Active Case No Competition - Average Case		
No Competition - High Case No Competition - Low Case		
Increase in Guest Check per year Active Case		
No Competition - Average Case No Competition - High Case		
No Competition - Low Case		
% Food Active Case No Competition - Average Case		
No Competition - High Case No Competition - Low Case		
% Beverage		
Active Case No Competition - Average Case		
No Competition - High Case No Competition - Low Case		
CASINO BARS		
Revenues as % of Gaming Revenues Active Case		
No Competition - Average Case No Competition - High Case		
No Competition - Low Case % Food		
Active Case No Competition - Average Case		
No Competition - High Case No Competition - Low Case		
% Beverage		
Active Case No Competition - Average Case No Competition - High Case		
No Competition - High Case No Competition - Low Case		
ITALIAN RESTAURANT		
Seats Active Case		
No Competition - Average Case No Competition - High Case No Competition - Low Case		
Average Daily Turn		
Active Case No Competition - Average Case		
No Competition - High Case No Competition - Low Case		
Days Open per Week		
Active Case No Competition - Average Case No Competition - High Case		
No Competition - High Case No Competition - Low Case		
Average Guest Check Active Case		
No Competition - Average Case No Competition - High Case		
No Competition - Low Case		
Increase in Guest Check per year Active Case No Competition - Average Case		
No Competition - Average Case No Competition - High Case No Competition - Low Case		



Operating Assumptions	Operating	
-	Year 1 Year 2 Year 3 Year 4 Year 5 Year 6 Year 7 Year 8 Year 9 Year 10	
% Food Active Case		
No Competition - Average Case No Competition - High Case		
No Competition - Low Case		
% Beverage Active Case		
No Competition - Average Case No Competition - High Case No Competition - Low Case		
ITALIAN RESTAURANT BAR		
% of Restaurant Revenue		
Active Case No Competition - Average Case		
No Competition - High Case No Competition - Low Case		
% Food Active Case		
No Competition - Average Case No Competition - High Case		
No Competition - Low Case % Beverage		
Active Case No Competition - Average Case		
No Competition - High Case No Competition - Low Case		
PATIO		
Annual Covers Active Case		
No Competition - Average Case No Competition - High Case		
No Competition - Low Case		
Average Guest Check Active Case No Competition - Average Case		
No Competition - Average Case No Competition - High Case No Competition - Low Case		
Increase in Guest Check per year		
Active Case No Competition - Average Case No Competition - High Case		
No Competition - Low Case		
% Food Active Case		
No Competition - Average Case No Competition - High Case		
No Competition - Low Case % Beverage		
Active Case No Competition - Average Case		
No Competition - High Case No Competition - Low Case		
ROOM SERVICE		
Number of Room Nights Active Case		
No Competition - Average Case No Competition - High Case No Competition - Low Case		
% of Rooms using Room Service		
Active Case No Competition - Average Case		
No Competition - High Case No Competition - Low Case		
Number of Covers per Room Active Case		
No Competition - Average Case No Competition - High Case No Competition - Low Case		
Average Guest Check		
Active Case No Competition - Average Case		
No Competition - High Case No Competition - Low Case		
Increase in Guest Check per year Active Case		
No Competition - Average Case No Competition - High Case		
No Competition - Low Case % Food		
Active Case No Competition - Average Case		
No Competition - High Case No Competition - Low Case		
% Beverage Active Case		
No Competition - Average Case No Competition - High Case		
No Competition - Low Case ENTERTAINMENT AND ENTERTAINMENT BEVERAGE		
Number of A Shows		
Active Case No Competition - Average Case		
No Competition - High Case No Competition - Low Case		
Estimated Attendance per A Show Active Case		
No Competition - Average Case No Competition - High Case		
No Competition - Low Case Estimated Ticket Price per A Show		
Active Case No Competition - Average Case		
No Competition - High Case No Competition - Low Case		
Number of B Shows Active Case		
No Competition - Average Case No Competition - High Case		
No Competition - Low Case		
Estimated Attendance per B Show Active Case No Competition - Average Case		
No Competition - High Case No Competition - Low Case		



	Year 1 Year 2	Year 3 Year 4	Year 5 Year 6	Year 7 Year 8	Year 9 Year 10	_
imated Ticket Price per B Show ive Case Competition - Average Case						
Competition - High Case Competition - Low Case						
erage Guest Check ive Case						
Competition - Average Case Competition - High Case						
Competition - Low Case rease in Guest Check per year						
ive Case Competition - Average Case Competition - High Case						
Competition - High Case Competition - Low Case						
ve Case						
Competition - Average Case Competition - High Case Competition - Low Case						
Beverage						
ive Case Competition - Average Case Competition - High Case						
Competition - Low Case						
TAIL Indry / Logo Shop - % of Hotel Revenue - Year 1						
ve Case Competition - Average Case						
Competition - High Case Competition - Low Case						
wth per year - After Year 1 ive Case						
Competition - Average Case Competition - High Case Competition - Low Case						
LF						
nual Revenue ive Case						
Competition - Average Case Competition - High Case						
Competition - Low Case						
wth per year ve Case Competition - Average Case						
Competition - High Case Competition - Low Case						
I & CASH ADVANCE						
nual Revenue						
Competition - Average Case Competition - High Case Competition - Low Case						
wth per year						
ive Case Competition - Average Case Competition - High Case						
Competition - Low Case						
MP REVENUE ASSUMPTIONS el						
ve Case Competition - Average Case						
Competition - High Case Competition - Low Case						
od ive Case						
Competition - Average Case Competition - High Case Competition - Low Case						
rerage						
ve Case Competition - Average Case Competition - High Case						
Competition - Low Case						
ail ive Case Competition - Average Case						
Competition - High Case Competition - Low Case						
ertainment ve Case						
Competition - Average Case Competition - High Case						
Competition - Low Case f						
ve Case Competition - Average Case						
Competition - High Case Competition - Low Case						
ASSUMPTIONS						
ts ive Case Competition - Average Case						
Competition - High Case Competition - Low Case						
eles ive Case						
Competition - Average Case Competition - High Case						
Competition - Low Case ERATING COST ASSUMPTIONS						
ts						
ive Case Competition - Average Case Competition - High Case						
Competition - Low Case						
ive Case						
Competition - Average Case Competition - High Case Competition - Low Case						
les						
ive Case Competition - Average Case Competition - High Case						
Jompetition - High Case						



Operating Assumptions					Operating					
	Year 1	Year 2	Year 3	Year 4	Year 5 Year 6	Year 7	Year 8	Year 9	Year 10	
Hotel										
Active Case										
No Competition - Average Case No Competition - High Case										
No Competition - Low Case										
E										
Food Active Case										
No Competition - Average Case										
No Competition - High Case No Competition - Low Case										
No Competition - Low Case										
Beverage										
Active Case No Competition - Average Case										
No Competition - High Case										
No Competition - Low Case										
Entertainment										
Active Case										
No Competition - Average Case No Competition - High Case										
No Competition - Low Case										
Retail Active Case										
No Competition - Average Case										
No Competition - High Case										
No Competition - Low Case										
Golf										
Active Case										
No Competition - Average Case No Competition - High Case										
No Competition - Low Case										
Other										
Active Case										
No Competition - Average Case										
No Competition - High Case No Competition - Low Case										
OTHER DEPARTMENT COST ASSUMPTIONS										
Flat Rent Fee										
Active Case No Competition - Average Case										
No Competition - High Case										
No Competition - Low Case										
Excess Percentage Rent (Flex Base Rent in Downside Case)										
Active Case										
No Competition - Average Case No Competition - High Case										
No Competition - Low Case										
Mondantina										
Marketing Active Case										
No Competition - Average Case										
No Competition - High Case No Competition - Low Case										
No Competition - Low Case										
G&A										
Active Case No Competition - Average Case										
No Competition - High Case										
No Competition - Low Case										
Racing Cost to Parent - Base Amount (Horsemen / Breeders	Commission)									
Active Case										
Full Scale - Base Case Full Scale - Upside Case										
Full Scale - Downside Case										
Racing Cost to Parent										
Active Case										
Full Scale - Base Case										
Full Scale - Upside Case Full Scale - Downside Case										
Racing Cost to Parent - % Growth Active Case										
No Competition - Average Case										
No Competition - High Case No Competition - Low Case										
NO COMPERMON - LOW Case										
Racing Cost to Parent - % of Payment										
Active Case No Competition - Average Case										
No Competition - High Case										
No Competition - Low Case										
Facilities										
Active Case										
No Competition - Average Case No Competition - High Case										
No Competition - Low Case										
CAPITAL EXPENDITURES										
CapEx										
Active Case No Competition - Average Case										
No Competition - Average Case No Competition - High Case										
No Competition - Low Case										

Attachment VIII A.4.-2.



PATRONAGE ASSUMPTIONS Slots - Win / Player **Active Case** No Competition - Average Case No Competition - High Case No Competition - Low Case Tables - Win / Player **Active Case** No Competition - Average Case No Competition - High Case No Competition - Low Case HOLD ASSUMPTIONS Slots **Active Case** No Competition - Average Case No Competition - High Case No Competition - Low Case Tables **Active Case** No Competition - Average Case No Competition - High Case No Competition - Low Case CUSTOMER DATABASE GROWTH ASSUMPTIONS Customer Database **Active Case** No Competition - Average Case No Competition - High Case No Competition - Low Case Customer Database - Growth % **Active Case** No Competition - Average Case No Competition - High Case No Competition - Low Case REVENUE ASSUMPTIONS SLOTS Number of Machines **Active Case** No Competition - High Case No Competition - Low Case WPUPD **Active Case** No Competition - Average Case No Competition - High Case No Competition - Low Case Increase in WPUPD per year **Active Case** No Competition - Average Case
No Competition - High Case
No Competition - Low Case Days per Year Active Case No Competition - Average Case No Competition - High Case No Competition - Low Case **TABLES - MAIN FLOOR** Number of Tables - Blackjack **Active Case** No Competition - Average Case No Competition - High Case No Competition - Low Case Number of Tables - Single Deck Blackjack **Active Case** No Competition - Average Case No Competition - High Case No Competition - Low Case Number of Tables - Spanish 21 **Active Case** No Competition - Average Case No Competition - High Case No Competition - Low Case Number of Tables - Roulette **Active Case** No Competition - Average Case No Competition - High Case No Competition - Low Case Number of Tables - Craps **Active Case** No Competition - Average Case No Competition - High Case No Competition - Low Case Number of Tables - 4 Card Poker **Active Case** No Competition - Average Case No Competition - High Case No Competition - Low Case Number of Tables - 2 Card Poker **Active Case** No Competition - Average Case No Competition - High Case No Competition - Low Case Number of Tables - Let it Ride **Active Case** No Competition - Average Case No Competition - High Case No Competition - Low Case Number of Tables - Big 6 Active Case No Competition - Average Case No Competition - High Case No Competition - Low Case WPTPD **Active Case** No Competition - Average Case No Competition - High Case No Competition - Low Case



	Construction	
-	Construction Year 1 Year 2	
Increase in WPTPD per year Active Case		
No Competition - Average Case No Competition - High Case No Competition - Low Case		
Days per Year		
Active Case No Competition - Average Case No Competition - High Case		
No Competition - Low Case		
TABLES - HIGH LIMIT		
Number of Tables - Baccarat Active Case No Competition - Average Case		
No Competition - High Case No Competition - Low Case		
Number of Tables - Roulette Active Case		
No Competition - Average Case No Competition - High Case		
No Competition - Low Case		
Number of Tables - Blackjack Active Case No Competition - Average Case		
No Competition - High Case No Competition - Low Case		
WPTPD Active Case		
No Competition - Average Case No Competition - High Case		
No Competition - Low Case		
Increase in WPTPD per year Active Case No Competition - Average Case		
No Competition - High Case No Competition - Low Case		
Days per Year Active Case		
No Competition - Average Case No Competition - High Case		
No Competition - Low Case		
TABLES - ASIAN Number of Tables		
Active Case No Competition - Average Case		
No Competition - High Case No Competition - Low Case		
WPTPD Active Case		
No Competition - Average Case No Competition - High Case		
No Competition - Low Case Increase in WPTPD per year		
Active Case No Competition - Average Case		
No Competition - High Case No Competition - Low Case		
Days per Year Active Case		
No Competition - Average Case No Competition - High Case		
No Competition - Low Case HOTEL		
Number of Rooms		
Active Case No Competition - Average Case No Competition - High Case		
No Competition - Low Case		
Occupancy Active Case No Competition - Average Case		
No Competition - High Case No Competition - Low Case		
ADR Active Case		
No Competition - Average Case No Competition - High Case		
No Competition - Low Case		
Increase in ADR per year Active Case No Competition - Average Case		
No Competition - High Case No Competition - Low Case		
Miscellaneous Revenues as % of Room Revenues Active Case		
No Competition - Average Case No Competition - High Case		
No Competition - Low Case STEAKHOUSE		
Seats		
Active Case No Competition - Average Case		
No Competition - High Case No Competition - Low Case		
Average Daily Turn Active Case		
No Competition - Average Case No Competition - High Case No Competition - Low Case		
Days Open per Week		
Active Case No Competition - Average Case		
No Competition - High Case No Competition - Low Case		
Average Guest Check Active Case		
No Competition - Average Case No Competition - High Case No Competition - Low Case		
Increase in Guest Check per year		
Active Case No Competition - Average Case		
No Competition - High Case No Competition - Low Case		



	Construction	
	Year 1 Year 2	
% Food Active Case No Competition - Average Case		
No Competition - High Case No Competition - Low Case		
% Beverage Active Case		
No Competition - Average Case No Competition - High Case		
No Competition - Low Case STEAKHOUSE BAR		
Revenue		
Active Case No Competition - Average Case No Competition - High Case		
No Competition - Low Case		
Increase in Guest Check per year Active Case No Competition - Average Case		
No Competition - High Case No Competition - Low Case		
% Food Active Case		
No Competition - Average Case No Competition - High Case No Competition - Low Case		
% Beverage		
Active Case No Competition - Average Case No Competition - High Case		
No Competition - Low Case		
BUFFET (FOOD COURT IN WITH COMPETITION CASES) Seats		
Active Case No Competition - Average Case		
No Competition - High Case No Competition - Low Case		
Average Daily Turn Active Case		
No Competition - Average Case No Competition - High Case No Competition - Low Case		
Days Open per Week Active Case		
No Competition - Average Case No Competition - High Case		
No Competition - Low Case Average Guest Check		
Active Case No Competition - Average Case		
No Competition - High Case No Competition - Low Case		
Increase in Guest Check per year Active Case No Competition - Average Case		
No Competition - High Case No Competition - Low Case		
% Food Active Case		
No Competition - Average Case No Competition - High Case		
No Competition - Low Case **Beverage*		
Active Case No Competition - Average Case No Competition - High Case		
No Competition - Low Case		
24 HOUR COFFEE SHOP Seats		
Active Case No Competition - Average Case No Competition - High Case		
No Competition - Low Case		
Average Daily Turn Active Case No Competition - Average Case		
No Competition - High Case No Competition - Low Case		
Days Open per Week Active Case		
No Competition - Average Case No Competition - High Case No Competition - Low Case		
Average Guest Check		
Active Case No Competition - Average Case No Competition - High Case		
No Competition - Low Case Increase in Guest Check per year		
Active Case No Competition - Average Case		
No Competition - High Case No Competition - Low Case		
% Food Active Case		
No Competition - Average Case No Competition - High Case No Competition - Low Case		
% Beverage		
Active Case No Competition - Average Case No Competition - High Case		
No Competition - Low Case SPORTS BAR / HIGH ENERGY BAR		
Seats		
Active Case No Competition - Average Case No Competition - High Case		
No Competition - Low Case Average Daily Turn		
Active Case No Competition - Average Case		
No Competition - High Case No Competition - Low Case		



	Construction Year 1 Year 2	
Days Open per Week		
Active Case No Competition - Average Case		
No Competition - High Case No Competition - Low Case		
Average Guest Check Active Case		
No Competition - Average Case No Competition - High Case		
No Competition - Low Case		
Increase in Guest Check per year Active Case		
No Competition - Average Case No Competition - High Case		
No Competition - Low Case		
% Food Active Case		
No Competition - Average Case No Competition - High Case		
No Competition - Low Case		
% Beverage Active Case		
No Competition - Average Case No Competition - High Case		
No Competition - Low Case GRAB 'N' GO		
Annual Covers		
Active Case No Competition - Average Case		
No Competition - High Case No Competition - Low Case		
Average Guest Check		
Active Case No Competition - Average Case		
No Competition - High Case No Competition - Low Case		
Increase in Guest Check per year Active Case		
No Competition - Average Case No Competition - High Case		
No Competition - Low Case		
% Food Active Case		
No Competition - Average Case No Competition - High Case		
No Competition - Low Case		
% Beverage Active Case		
No Competition - Average Case No Competition - High Case No Competition - Low Case		
EVENT / CONFERENCE ROOM		
Number of Annual Events		
Active Case No Competition - Average Case		
No Competition - High Case No Competition - Low Case		
Value per Event Active Case		
No Competition - Average Case No Competition - High Case		
No Competition - Low Case		
Increase in Guest Check per year Active Case		
No Competition - Average Case No Competition - High Case		
No Competition - Low Case		
% Food Active Case No Competition - Average Case		
No Competition - High Case No Competition - Low Case		
% Beverage		
Active Case No Competition - Average Case		
No Competition - High Case No Competition - Low Case		
CASINO BARS		
Revenues as % of Gaming Revenues Active Case		
No Competition - Average Case No Competition - High Case		
No Competition - Low Case		
% Food Active Case		
No Competition - Average Case No Competition - High Case		
No Competition - Low Case % Beverage		
Active Case No Competition - Average Case		
No Competition - Average Case No Competition - High Case No Competition - Low Case		
ITALIAN RESTAURANT		
Seats		
Active Case No Competition - Average Case		
No Competition - High Case No Competition - Low Case		
Average Daily Turn Active Case		
No Competition - Average Case No Competition - High Case		
No Competition - Low Case		
Days Open per Week Active Case		
No Competition - Average Case No Competition - High Case		
No Competition - Low Case Average Guest Check		
Active Case No Competition - Average Case		
No Competition - Average Case No Competition - High Case No Competition - Low Case		
Increase in Guest Check per year		
Active Case No Competition - Average Case		
No Competition - High Case No Competition - Low Case		



	Construction	
	Year 1 Year 2	
% Food Active Case		
No Competition - Average Case No Competition - High Case No Competition - Low Case		
% Beverage		
Active Case No Competition - Average Case No Competition - High Case		
No Competition - Low Case		
## ITALIAN RESTAURANT BAR % of Restaurant Revenue		
Active Case No Competition - Average Case		
No Competition - High Case No Competition - Low Case		
% Food Active Case		
No Competition - Average Case No Competition - High Case No Competition - Low Case		
% Beverage Active Case		
No Competition - Average Case No Competition - High Case		
No Competition - Low Case PATIO		
Annual Covers		
Active Case No Competition - Average Case No Competition - High Case		
No Competition - Low Case		
Average Guest Check Active Case No Competition - Average Case		
No Competition - High Case No Competition - Low Case		
Increase in Guest Check per year Active Case		
No Competition - Average Case No Competition - High Case		
No Competition - Low Case % Food		
Active Case No Competition - Average Case		
No Competition - High Case No Competition - Low Case		
% Beverage Active Case No Competition - Average Case		
No Competition - High Case No Competition - Low Case		
ROOM SERVICE		
Number of Room Nights Active Case		
No Competition - Average Case No Competition - High Case No Competition - Low Case		
% of Rooms using Room Service		
Active Case No Competition - Average Case No Competition - High Case		
No Competition - Low Case Number of Covers per Room		
Active Case No Competition - Average Case		
No Competition - High Case No Competition - Low Case		
Average Guest Check Active Case		
No Competition - Average Case No Competition - High Case No Competition - Low Case		
Increase in Guest Check per year		
Active Case No Competition - Average Case No Competition - High Case		
No Competition - Low Case % Food		
Active Case No Competition - Average Case		
No Competition - High Case No Competition - Low Case		
% Beverage Active Case		
No Competition - Average Case No Competition - High Case No Competition - Low Case		
ENTERTAINMENT AND ENTERTAINMENT BEVERAGE		
Number of A Shows Active Case		
No Competition - Average Case No Competition - High Case No Competition - Low Case		
Estimated Attendance per A Show		
Active Case No Competition - Average Case No Competition - High Case		
No Competition - Low Case		
Estimated Ticket Price per A Show Active Case No Competition - Average Case		
No Competition - High Case No Competition - Low Case		
Number of B Shows Active Case		
No Competition - Average Case No Competition - High Case		
No Competition - Low Case Estimated Attendance per B Show		
Active Case No Competition - Average Case		
No Competition - High Case No Competition - Low Case		



	Construction Year 1 Year 2		
Estimated Ticket Price per B Show Active Case No Competition - Average Case			
No Competition - High Case No Competition - Low Case			
Average Guest Check Active Case No Competition - Average Case			
No Competition - High Case No Competition - Low Case			
Increase in Guest Check per year Active Case No Competition - Average Case			
No Competition - High Case No Competition - Low Case			
% Food Active Case			
No Competition - Average Case No Competition - High Case No Competition - Low Case			
% Beverage Active Case			
No Competition - Average Case No Competition - High Case No Competition - Low Case			
RETAIL			
Sundry / Logo Shop - % of Hotel Revenue - Year 1 Active Case No Competition - Average Case			
No Competition - Average Case No Competition - High Case No Competition - Low Case			
Growth per year - After Year 1 Active Case			
No Competition - Average Case No Competition - High Case No Competition - Low Case			
GOLF			
Annual Revenue Active Case No Competition - Average Case			
No Competition - High Case No Competition - Low Case			
Growth per year Active Case			
No Competition - Average Case No Competition - High Case No Competition - Low Case			
ATM & CASH ADVANCE			
Annual Revenue Active Case No Competition - Average Case			
No Competition - High Case No Competition - Low Case			
Growth per year Active Case No Competition - Average Case			
No Competition - High Case No Competition - Low Case			
COMP REVENUE ASSUMPTIONS Hotel			
Active Case No Competition - Average Case No Competition - High Case			
No Competition - Low Case Food			
Active Case No Competition - Average Case No Competition - High Case			
No Competition - Low Case			
Beverage Active Case No Competition - Average Case			
No Competition - High Case No Competition - Low Case			
Retail Active Case No Competition - Average Case			
No Competition - High Case No Competition - Low Case			
Entertainment Active Case No Competition - Average Case			
No Competition - High Case No Competition - Low Case			
Golf Active Case No Competition - Average Case			
No Competition - High Case No Competition - Low Case			
TAX ASSUMPTIONS Slots			
Active Case No Competition - Average Case No Competition - High Case			
No Competition - Low Case Tables			
Active Case No Competition - Average Case No Competition - High Case			
No Competition - Low Case OPERATING COST ASSUMPTIONS			
Slots Active Case			
No Competition - Average Case No Competition - High Case No Competition - Low Case			
Annual Slot Machine Fee			
Active Case No Competition - Average Case No Competition - High Case			
No Competition - Low Case Tables			
Active Case No Competition - Average Case No Competition - High Case			
No Competition - Low Case			



	Construction	
Hotel	Year 1 Year 2	
Active Case No Competition - Average Case		
No Competition - High Case No Competition - Low Case		
Food Active Case		
No Competition - Average Case No Competition - High Case		
No Competition - Low Case		
Beverage Active Case		
No Competition - Average Case No Competition - High Case		
No Competition - Low Case Entertainment		
Active Case No Competition - Average Case		
No Competition - High Case No Competition - Low Case		
Retail		
Active Case No Competition - Average Case		
No Competition - High Case No Competition - Low Case		
Golf Active Case		
No Competition - Average Case No Competition - High Case		
No Competition - Low Case		
Other Active Case No Competition - Average Case		
No Competition - High Case No Competition - Low Case		
OTHER DEPARTMENT COST ASSUMPTIONS		
Flat Rent Fee		
Active Case No Competition - Average Case No Competition - High Case		
No Competition - Low Case		
Excess Percentage Rent (Flex Base Rent in Downside Case) Active Case		
No Competition - Average Case No Competition - High Case No Competition - Low Case		
Marketing		
Active Case No Competition - Average Case		
No Competition - High Case No Competition - Low Case		
G&A Active Case		
No Competition - Average Case No Competition - High Case		
No Competition - Low Case		
Racing Cost to Parent - Base Amount (Horsemen / Breeders Commission) Active Case		
Full Scale - Base Case Full Scale - Upside Case Full Scale - Downside Case		
Racing Cost to Parent		
Active Case Full Scale - Base Case		
Full Scale - Upside Case Full Scale - Downside Case		
Racing Cost to Parent - % Growth Active Case		
No Competition - Average Case No Competition - High Case		
No Competition - Low Case		
Racing Cost to Parent - % of Payment Active Case No Competition - Average Case		
No Competition - High Case No Competition - Low Case		
Facilities		
Active Case No Competition - Average Case No Competition - High Case		
No Competition - High Case No Competition - Low Case		
CAPITAL EXPENDITURES		
CapEx Active Case		
No Competition - Average Case No Competition - High Case No Competition - Low Case		
compound Low case		

Attachment VIII A.4.-2.



PROJECT COSTS Construction Costs (Excluding Costs Incurred to Date, Interest Reserve and Contingency Costs) **Active Case** No Competition - Average Case No Competition - High Case No Competition - Low Case Construction Costs - Construction Year % **Active Case** No Competition - Average Case No Competition - High Case No Competition - Low Case Construction Costs (Costs Incurred to Date) **Active Case** No Competition - Average Case No Competition - High Case No Competition - Low Case Construction Costs (Hard Cost Contingency) **Active Case** No Competition - Average Case No Competition - High Case No Competition - Low Case Construction Costs - Blended Life (Years) **Active Case** No Competition - Average Case No Competition - High Case No Competition - Low Case Capital Investment Deposit **Active Case** No Competition - Average Case No Competition - High Case No Competition - Low Case Capital Investment Deposit - % **Active Case** No Competition - Average Case No Competition - High Case No Competition - Low Case Capital Investment Deposit Interest Income Active Case No Competition - Average Case No Competition - High Case No Competition - Low Case Interest Reserve **Active Case** No Competition - Average Case No Competition - High Case No Competition - Low Case Delayed Draw for Equipment Active Case No Competition - Average Case
No Competition - High Case
No Competition - Low Case Financing Case **Active Case** No Competition - Average Case No Competition - High Case No Competition - Low Case Cap Interest Draw **Active Case** No Competition - Average Case No Competition - High Case No Competition - Low Case License Fee **Active Case** No Competition - Average Case
No Competition - High Case
No Competition - Low Case License Fee - Construction Year % **Active Case** No Competition - Average Case No Competition - High Case No Competition - Low Case License Fee - Blended Life (Years) **Active Case** No Competition - Average Case No Competition - High Case No Competition - Low Case Equity - Casino Project **Active Case** No Competition - Average Case
No Competition - High Case
No Competition - Low Case OTHER Empire / EPT Upside **Active Case** No Competition - Average Case
No Competition - High Case
No Competition - Low Case

Construction





Casino Project Model

INPUTS



Casino Project Model

MODEL: No Competition - Average Case



Sources and Uses: No Competition - Average Case

SOURCES (@ Inception)

Cash from Existing Operations
Cash Invested in the Project through December 31, 2014
First Lien Senior Secured Term Loan
First Lien Senior Secured Term Loan - OID
Second Lien Senior Secured Term Loan
Second Lien Senior Secured Term Loan - OID
Equity

Total Sources

USES (@ Inception)

Construction Costs ¹
Construction Costs Incurred through December 31, 2014
License Fee

Fees
Total Uses

1. Includes capital investment deposit of \$



Sources and Uses: No Competition - Average Case

SOURCES (Operating Year 1) SOURCES (Operating Year 2) SOURCES (Operating Year 3) Cash Flow from Operations
Total Sources Cash Flow from Operations
Total Sources Cash Flow from Operations
Total Sources **USES (Operating Year 1) USES (Operating Year 2) USES (Operating Year 3)** Mandatory Uses
Capital Expenditures
Mandatory Prepayment
Refinancing Fee in Year 3 of Operations
Total Mandatory Uses Mandatory Uses
Capital Expenditures
Mandatory Prepayment
Refinancing Fee in Year 3 of Operations
Total Mandatory Uses Mandatory Uses
Capital Expenditures
Mandatory Prepayment
Refinancing Fee in Year 3 of Operations
Total Mandatory Uses Other Uses
Cash Flow Sweep
Cash to Fund Minimum Cash Balance
Total Other Uses Other Uses
Cash Flow Sweep
Cash to Fund Minimum Cash Balance
Total Other Uses Other Uses
Cash Flow Sweep
Cash to Fund Minimum Cash Balance
Total Other Uses Total Uses Total Uses Total Uses



Revenue Model: No Competition - Average Case

Construction <u>Operating</u> Year 10 Year 2 **PATRONAGE** Slots Total Slots Revenue Win / Player **Total Slots Patronage** Tables Total Tables Revenue Win / Player **Total Tables Patronage TOTAL PATRONAGE** Total Patronage per Day **CUSTOMER DATABASE** TOTAL CUSTOMER DATABASE Total Customer Database per Day **SLOTS REVENUE** Slots No. of Machines WPUPD Days per Year Slots Revenue Hold Percentage Annual Drop - Slots **TOTAL SLOTS REVENUE TABLES REVENUE** Main Floor Tables Number of Tables - Blackjack Number of Tables - Single Deck Blackjack Number of Tables - Spanish 21 Number of Tables - Roulette Number of Tables - Craps Number of Tables - 4 Card Poker Number of Tables - 2 Card Poker Number of Tables - Let it Ride Number of Tables - Big 6 Number of Tables - Total Main Floor WPTPD Days per Year Main Floor Tables Revenue Hold Percentage Annual Drop - Main Floor Tables High Limit Tables Number of Tables - Baccarat Number of Tables - Roulette Number of Tables - Blackjack Number of Tables - Total High Limit WPTPD Days per Year **High Limit Tables Revenue** Hold Percentage Annual Drop - High Limit Tables Asian Tables Number of Tables - Total Asian WPTPD Days per Year **Asian Tables Revenue** Hold Percentage Annual Drop - Asian Tables **TOTAL TABLES REVENUE HOTEL REVENUE** Hotel Room Rooms Number of Rooms Occupancy % ADR **Hotel Room Revenue** Miscellaneous Hotel % of Hotel Room Revenue Miscellaneous Hotel Revenue **TOTAL HOTEL REVENUE**



% Beverage

Revenue Model: No Competition - Average Case Construction r 1 Year 2 Operating Year 2 Year 4 Year 9 Year 10 Year 1 Year 3 Year 6 Year 7 Year 8 **FOOD AND BEVERAGE REVENUE** Steakhouse Seats Average Daily Turn Days Opened per Week Weekly Covers Annual Covers Average Guest Check Steakhouse Revenue % Food % Beverage Steakhouse Bar Annual Revenue Steakhouse Bar Revenue % Food % Beverage **Buffet** Seats Average Daily Turn Days open Weekly Covers Annual Covers Average Guest Check **Buffet Revenue** % Food % Beverage 24 Hour Coffee Shop Seats Average Daily Turn Days open Weekly Covers Annual Covers Average Guest Check 24 Hour Coffee Shop Revenue % Food % Beverage Sports Bar/High Energy Bar Seats Average Daily Turn Days open Weekly Covers Annual Covers Average Guest Check Sports Bar/High Energy Bar Revenue % Food % Beverage Grab 'n' Go **Annual Covers** Average Guest Check Grab 'n' Go Revenue % Food % Beverage Event/Conference Room **Annual Number of Events** Value Per Event **Event/Conference Room Revenue** % Food % Beverage Casino Bars % of Gaming Revenue **Casino Bars Revenue** % Food % Beverage Italian Restaurant Seats Average Daily Turn Days open Weekly Covers Annual Covers Average Guest Check Italian Restaurant Revenue % Food % Beverage Italian Bar Annual Revenue Italian Bar Revenue % Food % Beverage Patio Bar Covers Average Guest Check Patio Bar Revenue % Food



CASINO PROJECT MODEL

Revenue Model: No Competition - Average Case Construction or 1 Year 2 Operating Year 2 Year 3 Year 4 Year 8 Year 9 Year 10 Year 1 Year 6 Year 7 Room Service No. of Room nights % of Rooms using Room Service Number of Covers per Room Average Guest Check Room Service Revenue % Food % Beverage Entertainment Beverage Estimate for 9 A shows Attendance Estimate for 24 B shows Attendance Average Beverage Rev per Attendee Revenues **Entertainment Beverage Revenue** % Food % Beverage **TOTAL FOOD REVENUE** TOTAL BEVERAGE REVENUE TOTAL FOOD AND BEVERAGE REVENUE RETAIL REVENUE Retail Sundry/Logo Shop Retail Revenue TOTAL RETAIL REVENUE **ENTERTAINMENT REVENUE Entertainment A Show** Number of Shows Annually Attendance Per Show Average Ticket Price **Entertainment A Show Revenue Entertainment B Show** Number of Shows Annually Attendance Per Show Average Ticket Price **Entertainment B Show Revenue TOTAL ENTERTAINMENT REVENUE** OTHER REVENUES Other Golf ATM & Cash Advance Other Revenue **TOTAL OTHER REVENUES**



Federal Taxable Income

Net Income % Margin Net Income % Growth

Federal Taxes

Net Income

CASINO PROJECT MODEL Income Statement: No Competition - Average Case Construction Operating Year 2 Year 2 Slots Tables Hotel Food Beverage Entertainment Retail Golf ATM & Cash Advance
Total Gross Revenues **COMP REVENUES** Hotel Food Beverage Retail Entertainment Golf
Total Comp Revenues **Net Revenues** Net Revenues - % Growth **TAXES** Gaming Taxes - Slots
Gaming Taxes - Tables
Total Taxes **OPERATING COSTS** Slots Annual Slot Machine Fee Tables Hotel Food Beverage Entertainment Retail Golf Other Total Operating Departments Costs **Departmental Operating Income** OTHER DEPARTMENT Flat Rent Fee Excess Percentage Rent Marketing Payment to Purses and Breeders Commission **Total Other Departments Costs** EBITDA EBITDA % Margin EBITDA % Growth OTHER EXPENSES AND INCOME Interest Acc. Depreciation Plus 30% of S/L Cap Interest Amortization License Fee Amortization Deferred Finance Fees Amortization OID Amortization Shared Development Costs Interest Income from Capital Investment Deposit Empire / EPT Upside Debt Administration Fee Pre-Tax Income Before NOL NOL Carryforward Adjusted Pre-Tax Income NYS Income Taxes



Working Capital: No Competition - Average Case Construction
Year 1 Year 2 Operating Year 5 Y Year 2 Year 3 Year 7 Year 8 Year 9 Year 10 Year 1 Year 4 Year 6 **NET WORKING CAPITAL** Accounts Receivable
Prepaid Expenses and Other Current Assets
Non-Cash Current Assets Accounts Payable
Accrued Expenses and Other Current Liabilities
Non-Debt Current Liabilities Net Working Capital (Increase) / Decrease in NWC WORKING CAPITAL DRIVERS Operating Departments Expenses Accounts Receivable Prepaid Expenses and Other CA Accounts Payable Accrued Expenses and Other CL Accounts Receivable Days Accounts Payable Days



Balance Sheet: No Competition - Average Case Construction Operating Year 10 Year 2 Year 8 Year 2 **ASSETS** Cash And Equivalents
Restricted Cash (Interest During Construction Period)
Restricted Cash (Hard Cost Contingency)
Accounts Receivable Prepaid Expenses and Other Current Assets
Total Current Assets Property, Plant & Equipment, Net Deferred Financing Fee, Net Capitalized Interest Amortization Other Assets Total Assets **Total Assets** LIABILITIES Accounts Payable Accrued Expenses & Other Current Liabilities

Total Current Liabilities Revolver
First Lien Senior Secured Term Loan
First Lien Senior Secured Term Loan - OID Second Lien Senior Secured Term Loan
Second Lien Senior Secured Term Loan - OID
Total Liabilities STOCKHOLDERS' EQUITY Equity ¹
Total Stockholders' Equity **Total Liabilities and Stockholders' Equity** Debt / Equity

1. Equity does not include \$25,000,000 invested into the project through December 31, 2014



Cash Flow Statement: No Competition - Average Case Operating Year 2 Year 3 Year 4 Year 10 CASH FLOWS FROM OPERATING ACTIVITIES Net Income / (Loss) Income Statement Adjustments: Depreciation Cap. Interest Amortization
License Fee Amortization
Deferred Finance Fees Amortization Balance Sheet Adjustments: (Increase) / Decrease in NWC First Lien Senior Secured Term Loan - OID Second Lien Senior Secured Term Loan - OID Restricted Cash (Interest During Construction Period)
Restricted Cash (Hard Cost Contingency)

Net Cash (Used)/Provided by Operating Activities CASH FLOWS FROM INVESTING ACTIVITIES Capital Expenditures
Capitalized Interest
Property, Plant & Equipment
Capital Investment Deposit Infrastructure Payment
Net Cash (Used)/Provided by Investing Activities CASH FLOWS FROM FINANCING ACTIVITIES Debt Financing - First Lien Senior Secured Term Loan Debt Financing - Second Lien Senior Secured Term Loan Equity Investment Equity Investment
Principal Payments - First Lien Senior Secured Term Loan Amort
Principal Payments - First Lien Senior Secured Term Loan (Cash Sweep)
Principal Payments - First Lien Senior Secured Term Loan (Maturity)
Principal Payments - Second Lien Senior Secured Term Loan Amort
Principal Payments - Second Lien Senior Secured Term Loan (Cash Sweep)
Principal Payments - Second Lien Senior Secured Term Loan (Maturity)
Revolver Draw / (Prepayment)
Fees Expense Fees Expense
Net Cash (Used)/Provided by Financing Activities CASH FLOWS SUMMARY Cash and Cash Equivalents, Beginning of Year Net Increase / (Decrease) in Cash and Cash Equiv. Cash and Cash Equivalents (Cash Flow Sweep) Cash Flow Sweep

Cash and Cash Equivalents, End of Year Cash and Cash Equivalents, Beginning of Year Net Increase / (Decrease) in Cash and Cash Equiv. Cash and Cash Equivalents, End of Year



Project Costs

NO COMPETITION

Construction Costs:
CC
CM
Architect
Preopening
Insurance
Interest Reserve
FF&E
10% Hard Construction Contingency
Infrastructure
Total Construction Costs
Less: Construction Costs Incurred through December 31, 2014
Total Remaining Construction Costs

License Fee:
License Fee
Total Remaining Project Costs



Casino Project Model

SCHEDULES



Control Panel **ACTIVE FINANCING CASE 1** Cases GENERAL FINANCING ASSUMPTIONS **Transaction NOLs** Cash Flow Sweep? Cash Flow Sweep Start Minimum Cash Balance Cash on Balance Sheet Interest Income Interest Reserve? Sources & Uses: Fixed Portion Sources: Cash from Existing Operations
Cash Invested in the Project through December 31, 2014 First Lien Senior Secured Term Loan First Lien Senior Secured Term Loan - OID Second Lien Senior Secured Term Loan Second Lien Senior Secured Term Loan - OID Equity Total Sources Uses: **Construction Costs** Construction Costs Incurred to Date License Fee Fees Total Uses First Lien Senior Secured Term Loan: Name Principal Interest Rate LIBOR Floor? LIBOR Floor Payments / Year OID Prepayment Schedule Refi Year 1 of Operations Refi Year 2 of Operations Refi Year 3 of Operations to Maturity Second Lien Senior Secured Term Loan: Name Principal Fixed Principal Interest Rate LIBOR Floor? LIBOR Floor Payments / Year OID Prepayment Schedule Refi Year 1 of Operations Refi Year 2 of Operations Refi Year 3 of Operations to Maturity Refi Year 4 of Operations to Maturity Revolver: Name Interest Rate LIBOR Floor? LIBOR Floor Refi Year Refi Years to Maturity Refi Leverage Refi Interest Rate Refi LIBOR Floor? Refi LIBOR Floor Refi Financing Fee Refinanced Amount Amortization & Maturity Schedule Amortization - First Lien Amort Month Amortization - Second Lien Amort Month Years to Maturity - First Lien Years to Maturity - Second Lien **Draw - Both Facilities** Months Month 1 Draw % Month 2 Draw % Month 3 Draw % Month 4 Draw % Month 5 Draw % Month 6 Draw % Month 7 Draw % Month 8 Draw % Month 9 Draw % Month 10 Draw % Month 11 Draw % Month 12 Draw % Month 13 Draw % Month 14 Draw % Month 15 Draw % Month 16 Draw % Month 17 Draw % Month 18 Draw % Month 19 Draw % Month 20 Draw % Month 21 Draw % Month 22 Draw % Month 23 Draw % Month 24 Draw % Year 2 Draw Amount Ticking Fee on Draw Duration Unused Fee Fees: Advisory Fees Financing Fee - Debt Financing Fee - Equity Miscellaneous Administration - Annual and Upon Closing - First Lien Administration - Annual and Upon Closing - Second Lien Disbursement Misc. Cash Flows: Infrastructure Year



Control Panel





Loan and Interest Calculation									
	Month 1	Month 2	Month 3	Month 4	Month 5	Year Month 6	1 Month 7	Month 8	Month 9
SUMMARY SCHEDULE									
Ending Principal Revolver First Lien Senior Secured Term Loan Second Lien Senior Secured Term Loan Total Principal									
Interest First Lien Senior Secured Term Loan First Lien Senior Secured Term Loan - Commitment Fee Second Lien Senior Secured Term Loan Second Lien Senior Secured Term Loan - Commitment Fee Revovler Total Interest									
Principal Payments First Lien Senior Secured Term Loan - Amort First Lien Senior Secured Term Loan - CF Sweep First Lien Senior Secured Term Loan - Maturity Second Lien Senior Secured Term Loan - Amort Second Lien Senior Secured Term Loan - CF Sweep Second Lien Senior Secured Term Loan - Maturity Revolver Draw / (Paydown) Total Principal Payments									
Cash Flow Sweep Cash Flow Sweep - First Lien Senior Secured Term Loan									
CASH FLOWS									
Cash Available to Optional Debt Paydown Cash Available to Debt Paydown									
DEBT SCHEDULE									
Revolver Beginning Balance									
Draw / (Paydown) Ending Balance									
Interest Expense LIBOR Floor Unused Expense									
First Lien Senior Secured Term Loan Beginning Balance Less: Amortization Less: Cash Flow Sweep Maturity									
Ending Balance Draw on First Lien Senior Secured Term Loan Refi Adjustment									
Cash Available for Debt Paydown for Second Lien									
Interest Expense LIBOR Floor Unused Expense									
Second Lien Senior Secured Term Loan Beginning Balance Less: Amortization Less: Cash Flow Sweep Maturity									
Ending Balance Draw on First Lien Senior Secured Term Loan Refi Adjustment									
Interest Expense LIBOR Floor Unused Expense Refi Interest Expense Refi LIBOR Floor									

LIBOR Rate LIBOR Rate

Interest for Cap Interest Schedule Ticking Fee Draw

Duration Total Interest



Loan and Interest Calculation

Construction Month 11 Month 10 Month 12 Month 1 Month 2 Month 4 **SUMMARY SCHEDULE** Ending Principal Revolver First Lien Senior Secured Term Loan Second Lien Senior Secured Term Loan

Total Principal Interest First Lien Senior Secured Term Loan
First Lien Senior Secured Term Loan - Commitment Fee Second Lien Senior Secured Term Loan Second Lien Senior Secured Term Loan - Commitment Fee Revovler Total Interest Principal Payments
First Lien Senior Secured Term Loan - Amort
First Lien Senior Secured Term Loan - CF Sweep First Lien Senior Secured Term Loan - Maturity Second Lien Senior Secured Term Loan - Amort Second Lien Senior Secured Term Loan - CF Sweep Second Lien Senior Secured Term Loan - Maturity Revolver Draw / (Paydown)

Total Principal Payments Cash Flow Sweep Cash Flow Sweep - First Lien Senior Secured Term Loan **CASH FLOWS Cash Available to Optional Debt Paydown** Cash Available to Debt Paydown **DEBT SCHEDULE** Revolver Beginning Balance Draw / (Paydown) Ending Balance Interest Expense LIBOR Floor Unused Expense First Lien Senior Secured Term Loan Beginning Balance Less: Amortization Less: Cash Flow Sweep Maturity Ending Balance
Draw on First Lien Senior Secured Term Loan Refi Adjustment Cash Available for Debt Paydown for Second Lien Interest Expense LIBOR Floor Unused Expense **Second Lien Senior Secured Term Loan**Beginning Balance Less: Amortization Less: Cash Flow Sweep Maturity **Ending Balance** Draw on First Lien Senior Secured Term Loan Refi Adjustment Interest Expense LIBOR Floor Unused Expense Refi Interest Expense Refi LIBOR Floor

LIBOR Rate

LIBOR Rate

Interest for Cap Interest Schedule Ticking Fee

Draw



Duration Total Interest

Loan and Interest Calculation

		Month 8	Month 9	Month 10	Month 11	Month 12	Month 1	Month 2	Month 3	Month 4	Month 5
		WOITH	WOIIII 9	WOULT	WOULT	WOITH 12	WOULT	WOITH Z	MOHUI 3	WOILLI 4	WOULT 3
SUMMARY SCHEDULE											
Ending Principal											
Revolver											
First Lien Senior Secured Term Loan Second Lien Senior Secured Term Loan											
Total Principal	-										
•											
Interest											
First Lien Senior Secured Term Loan First Lien Senior Secured Term Loan - Commitment Fee											
Second Lien Senior Secured Term Loan											
Second Lien Senior Secured Term Loan - Commitment Fee											
Revovler Total Interest	-										
Principal Payments											
First Lien Senior Secured Term Loan - Amort First Lien Senior Secured Term Loan - CF Sweep											
First Lien Senior Secured Term Loan - Maturity											
First Lien Senior Secured Term Loan - Maturity Second Lien Senior Secured Term Loan - Amort											
Second Lien Senior Secured Term Loan - CF Sweep Second Lien Senior Secured Term Loan - Maturity											
Revolver Draw / (Pavdown)											
Revolver Draw / (Paydown) Total Principal Payments											
Cash Flow Sweep											
Cash Flow Sweep Cash Flow Sweep - First Lien Senior Secured Term Loan											
CASH FLOWS											
Cash Available to Optional Debt Paydown											
Cash Available to Optional Debt Paydown Cash Available to Debt Paydown											
DEBT SCHEDULE											
DEBT SCHEDOLE											
Revolver											
Beginning Balance Draw / (Paydown)											
Ending Balance											
Interest Expense LIBOR Floor											
Unused Expense											
·											
First Lien Senior Secured Term Loan Beginning Balance											
Less: Amortization											
Less: Cash Flow Sweep											
Maturity Ending Balance	-										
Draw on First Lien Senior Secured Term Loan											
Refi Adjustment											
Cash Available for Debt Paydown for Second Lien											
Oddit Available for Debt F aydowill for Decolla Lieff											
Interest Expense											
LIBOR Floor Unused Expense											
опизви ширвнов											
Second Lien Senior Secured Term Loan											
Beginning Balance Less: Amortization											
Less: Cash Flow Sweep											
Maturity											
Ending Balance Draw on First Lien Senior Secured Term Loan											
Refi Adjustment											
Interest Expense LIBOR Floor											
Unused Expense											
Refi Interest Expense											
Refi LIBOR Floor											
LIBOR Rate											
LIBOR Rate											
Interest for Cap Interest Schedule											
Ticking Fee											
Draw											



Interest for Cap Interest Schedule Ticking Fee Draw Duration Total Interest

Loan and Interest Calculation

	Year 1							
SUMMARY SCHEDULE	Month 6 Month 7	Month 8 Mor	nth 9 Month 10	Month 11	Month 12	Month 1	Month 2	Month 3
Ending Principal Revolver First Lien Senior Secured Term Loan Second Lien Senior Secured Term Loan Total Principal								
Interest First Lien Senior Secured Term Loan First Lien Senior Secured Term Loan - Commitment Fee Second Lien Senior Secured Term Loan Second Lien Senior Secured Term Loan - Commitment Fee Revovler Total Interest								
Principal Payments First Lien Senior Secured Term Loan - Amort First Lien Senior Secured Term Loan - CF Sweep First Lien Senior Secured Term Loan - Maturity Second Lien Senior Secured Term Loan - Amort Second Lien Senior Secured Term Loan - CF Sweep Second Lien Senior Secured Term Loan - Maturity Revolver Draw / (Paydown) Total Principal Payments								
Cash Flow Sweep Cash Flow Sweep - First Lien Senior Secured Term Loan								
Cash Available to Optional Debt Paydown								
Cash Available to Debt Paydown DEBT SCHEDULE								
Revolver Beginning Balance Draw / (Paydown) Ending Balance								
Interest Expense LIBOR Floor Unused Expense								
First Lien Senior Secured Term Loan Beginning Balance Less: Amortization Less: Cash Flow Sweep Maturity Ending Balance Draw on First Lien Senior Secured Term Loan Refi Adjustment								
Cash Available for Debt Paydown for Second Lien								
Interest Expense LIBOR Floor Unused Expense								
Second Lien Senior Secured Term Loan Beginning Balance Less: Amortization Less: Cash Flow Sweep Maturity Ending Balance								
Draw on First Lien Senior Secured Term Loan Refi Adjustment								
Interest Expense LIBOR Floor Unused Expense Refi Interest Expense Refi LIBOR Floor								
LIBOR Rate LIBOR Rate								



Loan and Interest Calculation

	Month 4	Month 5	Yea Month 6	ar 2 Month 7	Month 8	Month 9	Month 10	Month 11	Month 12	Month 1
SUMMARY SCHEDULE	WiOnth 4	Month 5	WONTH 6	Month 7	WOUTH 6	Wonth 9	Wonth 10	Wonth 11	Month 12	Wonth 1
Ending Principal Revolver										
First Lien Senior Secured Term Loan Second Lien Senior Secured Term Loan										
Total Principal										
Interest First Lien Senior Secured Term Loan										
First Lien Senior Secured Term Loan - Commitment Fee Second Lien Senior Secured Term Loan										
Second Lien Senior Secured Term Loan - Commitment Fee Revovler										
Total Interest										
Principal Payments										
First Lien Senior Secured Term Loan - Amort First Lien Senior Secured Term Loan - CF Sweep										
First Lien Senior Secured Term Loan - Maturity Second Lien Senior Secured Term Loan - Amort										
Second Lien Senior Secured Term Loan - CF Sweep Second Lien Senior Secured Term Loan - Maturity										
Revolver Draw / (Paydown) Total Principal Payments										
Cash Flow Sweep										
Cash Flow Sweep - First Lien Senior Secured Term Loan										
CASH FLOWS										
Cash Available to Optional Debt Paydown Cash Available to Debt Paydown										
DEBT SCHEDULE										
Revolver										
Beginning Balance Draw / (Paydown)										
Ending Balance										
Interest Expense LIBOR Floor										
Unused Expense										
First Lien Senior Secured Term Loan Beginning Balance										
Less: Amortization Less: Cash Flow Sweep										
Maturity Ending Balance										
Draw on First Lien Senior Secured Term Loan Refi Adjustment										
Cash Available for Debt Paydown for Second Lien										
Interest Expense										
LIBOR Floor										
Unused Expense										
Second Lien Senior Secured Term Loan Beginning Balance										
Less: Amortization Less: Cash Flow Sweep										
Maturity Ending Balance										
Draw on First Lien Senior Secured Term Loan Refi Adjustment										
Interest Expense LIBOR Floor										
Unused Expense Refi Interest Expense										
Refi LIBOR Floor										

LIBOR Rate LIBOR Rate

Interest for Cap Interest Schedule Ticking Fee Draw



CASINO PROJECT MODEL

Loan and Interest Calculation

Loan and Interest Calculation									
		Month 3	Month 4	Month 5	Year 3 Month 6 M	onth 7 Mo	nth 8 Month	n 9 Month 10	Month 11
SUMMARY SCHEDULE	WOILH 2	WOITH 5	WOITH 4	MOIIII 5	WOULT O W	Offili 7 WO	ntii 6 Montii	19 MOHUI 10	WOITH II
Ending Principal Revolver									
First Lien Senior Secured Term Loan Second Lien Senior Secured Term Loan									
Total Principal									
Interest First Lien Senior Secured Term Loan									
First Lien Senior Secured Term Loan - Commitment Fee Second Lien Senior Secured Term Loan									
Second Lien Senior Secured Term Loan - Commitment Fee									
Revovler Total Interest									
Principal Payments									
First Lien Senior Secured Term Loan - Amort First Lien Senior Secured Term Loan - CF Sweep									
First Lien Senior Secured Term Loan - Maturity Second Lien Senior Secured Term Loan - Amort									
Second Lien Senior Secured Term Loan - CF Sweep									
Second Lien Senior Secured Term Loan - Maturity Revolver Draw / (Paydown)									
Total Principal Payments									
Cash Flow Sweep Cash Flow Sweep - First Lien Senior Secured Term Loan									
CASH FLOWS									
Cash Available to Optional Debt Paydown Cash Available to Debt Paydown									
DEBT SCHEDULE									
Revolver Beginning Balance									
Draw / (Paydown) Ending Balance									
Interest Expense LIBOR Floor									
Unused Expense									
First Lien Senior Secured Term Loan Beginning Balance									
Less: Amortization Less: Cash Flow Sweep									
Maturity Ending Balance									
Draw on First Lien Senior Secured Term Loan Refi Adjustment									
Cash Available for Debt Paydown for Second Lien									
Interest Expense									
LIBOR Floor Unused Expense									
Second Lien Senior Secured Term Loan									
Beginning Balance Less: Amortization									
Less: Cash Flow Sweep Maturity									
Ending Balance									
Draw on First Lien Senior Secured Term Loan Refi Adjustment									
Interest Expense LIBOR Floor									
Unused Expense Refi Interest Expense									
Refi LIBOR Floor									

LIBOR Rate LIBOR Rate

Interest for Cap Interest Schedule Ticking Fee Draw



Loan and Interest Calculation

							Yea	ar 4		
	Month 12	Month 1	Month 2	Month 3	Month 4	Month 5	Month 6	Month 7	Month 8	Month 9
SUMMARY SCHEDULE										
Ending Principal Revolver First Lien Senior Secured Term Loan Second Lien Senior Secured Term Loan Total Principal										
Interest First Lien Senior Secured Term Loan First Lien Senior Secured Term Loan - Commitment Fee Second Lien Senior Secured Term Loan Second Lien Senior Secured Term Loan - Commitment Fee Revovler Total Interest										

Principal Payments
First Lien Senior Secured Term Loan - Amort
First Lien Senior Secured Term Loan - CF Sweep
First Lien Senior Secured Term Loan - Maturity
Second Lien Senior Secured Term Loan - Amort Second Lien Senior Secured Term Loan - Arnort
Second Lien Senior Secured Term Loan - CF Sweep
Second Lien Senior Secured Term Loan - Maturity
Revolver Draw / (Paydown)
Total Principal Payments

Cash Flow Sweep

Cash Flow Sweep - First Lien Senior Secured Term Loan

CASH FLOWS

Cash Available to Optional Debt Paydown Cash Available to Debt Paydown

DEBT SCHEDULE

Revolver Beginning Balance Draw / (Paydown) Ending Balance

Interest Expense LIBOR Floor Unused Expense

First Lien Senior Secured Term Loan
Beginning Balance
Less: Amortization Less: Cash Flow Sweep

Maturity
Ending Balance
Draw on First Lien Senior Secured Term Loan Refi Adjustment

Cash Available for Debt Paydown for Second Lien

Interest Expense LIBOR Floor Unused Expense

Second Lien Senior Secured Term Loan
Beginning Balance
Less: Amortization
Less: Cash Flow Sweep

Maturity Ending Balance

Draw on First Lien Senior Secured Term Loan

Interest Expense LIBOR Floor Unused Expense Refi Interest Expense Refi LIBOR Floor

LIBOR Rate LIBOR Rate

Interest for Cap Interest Schedule

Ticking Fee Draw Duration **Total Interest**



Loan and Interest Calculation

	Month 10	Month 11	Month 12	Month 1	Month 2	Month 3	Month 4	Month 5	Yea Month 6	ar 5 Month 7
SUMMARY SCHEDULE	Month 10	WOILLI II	WOILLI 12	Month	WOITH 2	Month 3	MOILLI 4	Month 5	MOHUIO	Month 1
Ending Principal										
Revolver First Lien Senior Secured Term Loan										
Second Lien Senior Secured Term Loan Total Principal										
Interest										
First Lien Senior Secured Term Loan										
First Lien Senior Secured Term Loan - Commitment Fee Second Lien Senior Secured Term Loan										
Second Lien Senior Secured Term Loan - Commitment Fee Revovler										
Total Interest										
Principal Payments First Lien Senior Secured Term Loan - Amort										
First Lien Senior Secured Term Loan - CF Sweep First Lien Senior Secured Term Loan - Maturity										
Second Lien Senior Secured Term Loan - Amort										
Second Lien Senior Secured Term Loan - CF Sweep Second Lien Senior Secured Term Loan - Maturity										
Revolver Draw / (Paydown) Total Principal Payments										
Cash Flow Sweep Cash Flow Sweep - First Lien Senior Secured Term Loan										
CASH FLOWS										
Cash Available to Optional Debt Paydown Cash Available to Debt Paydown										
DEBT SCHEDULE										
Revolver										
Beginning Balance Draw / (Paydown)										
Ending Balance										
Interest Expense LIBOR Floor										
Unused Expense										
First Lien Senior Secured Term Loan										
Beginning Balance Less: Amortization										
Less: Cash Flow Sweep Maturity										
Ending Balance Draw on First Lien Senior Secured Term Loan										
Refi Adjustment										
Cash Available for Debt Paydown for Second Lien										
Interest Expense LIBOR Floor										
Unused Expense										
Second Lien Senior Secured Term Loan										
Beginning Balance Less: Amortization										
Less: Cash Flow Sweep Maturity										
Ending Balance Draw on First Lien Senior Secured Term Loan										
Refi Adjustment										
Interest Expense LIBOR Floor										
Unused Expense Refi Interest Expense										
Refi LIBOR Floor										
LIBOR Rate										
LIBOR Rate										

Interest for Cap Interest Schedule Ticking Fee Draw Duration Total Interest



Loan and Interest Calculation

Interest for Cap Interest Schedule Ticking Fee Draw Duration Total Interest

					Operati	ng				
	Month 8	Month 9	Month 10	Month 11	Month 12	Month 1	Month 2	Month 3	Month 4	Month 5
SUMMARY SCHEDULE	Month	month 5	Month 10	Month 11	MOHAI 12	Month 1	Month 2	Month o	Month 4	Month o
Ending Principal Revolver										
First Lien Senior Secured Term Loan										
Second Lien Senior Secured Term Loan Total Principal										
Interest First Lien Senior Secured Term Loan										
First Lien Senior Secured Term Loan - Commitment Fee Second Lien Senior Secured Term Loan										
Second Lien Senior Secured Term Loan - Commitment Fee										
Revovler Total Interest										
Principal Payments First Lien Senior Secured Term Loan - Amort										
First Lien Senior Secured Term Loan - CF Sweep										
First Lien Senior Secured Term Loan - Maturity Second Lien Senior Secured Term Loan - Amort										
Second Lien Senior Secured Term Loan - CF Sweep										
Second Lien Senior Secured Term Loan - Maturity Revolver Draw / (Paydown)										
Revolver Draw / (Paydown) Total Principal Payments										
Cash Flow Sweep										
Cash Flow Sweep - First Lien Senior Secured Term Loan										
CASH FLOWS										
Cash Available to Optional Debt Paydown Cash Available to Debt Paydown										
DEBT SCHEDULE										
Revolver										
Beginning Balance Draw / (Paydown)										
Ending Balance										
Interest Expense										
LIBOR Floor										
Unused Expense										
First Lien Senior Secured Term Loan Beginning Balance										
Less: Amortization										
Less: Cash Flow Sweep Maturity										
Ending Balance Draw on First Lien Senior Secured Term Loan										
Refi Adjustment										
Cash Available for Debt Paydown for Second Lien										
Interest Expense										
LIBOR Floor Unused Expense										
Second Lien Senior Secured Term Loan										
Beginning Balance										
Less: Amortization Less: Cash Flow Sweep										
Maturity										
Ending Balance Draw on First Lien Senior Secured Term Loan Refi Adjustment										
Interest Expense										
LIBOR Floor										
Unused Expense Refi Interest Expense										
Refi LIBOR Floor										
LIBOR Rate LIBOR Rate										
LIDON NAIO										



Loan and Interest Calculation

		ar 6								
	Month 6	Month 7	Month 8	Month 9	Month 10	Month 11	Month 12	Month 1	Month 2	Month 3
SUMMARY SCHEDULE										
Ending Principal										
Revolver First Lien Senior Secured Term Loan										
Second Lien Senior Secured Term Loan Total Principal										
·										
Interest First Lien Senior Secured Term Loan										
First Lien Senior Secured Term Loan - Commitment Fee Second Lien Senior Secured Term Loan										
Second Lien Senior Secured Term Loan - Commitment Fee										
Revovler Total Interest										
Principal Payments										
First Lien Senior Secured Term Loan - Amort										
First Lien Senior Secured Term Loan - CF Sweep First Lien Senior Secured Term Loan - Maturity										
Second Lien Senior Secured Term Loan - Amort Second Lien Senior Secured Term Loan - CF Sweep										
Second Lien Senior Secured Term Loan - Maturity										
Revolver Draw / (Paydown) Total Principal Payments										
Cash Flow Sweep										
Cash Flow Sweep - First Lien Senior Secured Term Loan										
CASH FLOWS										
Cash Available to Optional Debt Paydown Cash Available to Debt Paydown										
DEBT SCHEDULE										
Revolver										
Beginning Balance Draw / (Paydown)										
Ending Balance										
Interest Expense										
LIBOR Floor Unused Expense										
First Lien Senior Secured Term Loan										
Beginning Balance										
Less: Amortization Less: Cash Flow Sweep										
Maturity Ending Balance										
Draw on First Lien Senior Secured Term Loan										
Refi Adjustment										
Cash Available for Debt Paydown for Second Lien										
Interest Expense LIBOR Floor										
Unused Expense										
Second Lien Senior Secured Term Loan										
Beginning Balance Less: Amortization										
Less: Cash Flow Sweep										
Maturity Ending Balance										
Draw on First Lien Senior Secured Term Loan Refi Adjustment										
Interest Expense										
LIBOR Floor Unused Expense										
Refi Interest Expense Refi LIBOR Floor										
Non Elbott Floor										
LIBOR Rate										
LIBOR Rate										

Interest for Cap Interest Schedule Ticking Fee Draw



Loan and Interest Calculation

Interest for Cap Interest Schedule Ticking Fee Draw Duration Total Interest

Seminary Science Marcal Ma				Yea	7						
Building Privilege Received Complete Sequence Train Loan Second Loan Sequence Sequence Train Loan Second Loan Sequence Sequence Train Loan Second Loan Sequence Sequence Train Loan Commission Sequence Train Loan Commission Sequence Train Loan Second Loan Second Sequence Train Loan Commission Sequence Train Loan Second Loan Second Second Train Loan Second Second Loan Second Se		Month 4	Month 5			Month 8	Month 9	Month 10	Month 11	Month 12	Month 1
Second List Since (Secured Term Loan List Secured Secured List Secure Secured List Secured List Secured Secured List Secured Secured List Secured	SUMMARY SCHEDULE										
First Line Security Security Security Term Loan Security Line Security Secu	Revolver First Lien Senior Secured Term Loan Second Lien Senior Secured Term Loan										
First Lies Revised Scored Torm Learn - American Service Secured Torm Learn - American Service Secured Torm Learn - American Secured Learn - Learn - American Secured Learn - Lea	First Lien Senior Secured Term Loan First Lien Senior Secured Term Loan - Commitment Fee Second Lien Senior Secured Term Loan Second Lien Senior Secured Term Loan - Commitment Fee Revovler										
Cash Flow Sweep - First Len Senior Secured Term Loan CASH FLOWS CASH FLOWS Cash Available to Optional Dost Psydown Option Available to Optional Dost Psydown DEST SCHEDURE Revolver Beginning Salance Ending Salance Ending Salance LISCR Flow	First Lien Senior Secured Term Loan - Amort First Lien Senior Secured Term Loan - CF Sweep First Lien Senior Secured Term Loan - Maturity Second Lien Senior Secured Term Loan - Amort Second Lien Senior Secured Term Loan - CF Sweep Second Lien Senior Secured Term Loan - Maturity Revolver Draw / (Paydown)										
Cash Available to Optional Debt Paydown Cash Available to Dobt Paydown DEBT SCHEDULE Revolver Beginning Batanco Dinay I Paydown) Ending Batance Interest Expense LEGGR Poor Unused Expense Beginning Batance LEGGR Poor Unused Expense Beginning Batance LEGGR Poor Unused Expense LEGGR Poor Date of Pist Lin Sanior Secured Term Loan Reif Alqustment Cash Available for Debt Paydown for Second Lien Interest Expense LEGGR Available for Debt Paydown for Second Lien Less Cash Flow Sweep Less Annotation Less Cash Flow Sweep Less Cash Flow	Cash Flow Sweep Cash Flow Sweep - First Lien Senior Secured Term Loan										
Revolver Beginning Stalance Ending Stalance Ending Stalance Ending Stalance Ending Stalance Ending Stalance Ending Stalance Electric People Unused Expense Erist Lina Stalance Secured Term Loan Beginning Stalance Less: Amontization Less: Coult Flow Swoop Ending Stalance Ending Stalance Ending Stalance Ending Stalance Ending Stalance Unused Expense Second Lina Stalance Secured Term Loan Beginning Stalance Expense Expens	CASH FLOWS										
Response Balance Dray / Flaydown) Ending Balance Interest Expense UIGOR Floor Unused Expense Beginning Salance Less: Cash Flow Sweep Manning Salance Less: Cash Flow Sweep Manning Salance Draw on First Len Senior Secured Term Loan Refl Adjustment Cash Available for Debt Paydown for Second Lien Interest Expense LIBOR Floor Unused Expense Beginning Balance Expense Second Lien Senior Secured Term Loan Beginning Balance Draw on First Len Senior Secured Term Loan Refl Adjustment Interest Expense Beginning Balance Draw on First Len Senior Secured Term Loan Reginning Balance Draw on First Len Senior Secured Term Loan Reginning Balance Draw on First Len Senior Secured Term Loan Reginning Balance Draw on First Len Senior Secured Term Loan Refl Interest Expense LIBOR Floor Unterest Expense Floor Fl	Cash Available to Optional Debt Paydown Cash Available to Debt Paydown										
Beginning Balance Trave / Paydown) Ending Balance Interest Expense LIBOR Floor Unused Expense LIBOR Floor Secured Term Loan Beginning Balance Loss: Cash Flow Sweep Metarry M	DEBT SCHEDULE										
Interest Expense LIBOR Floor Unional Expense Eighning Balance Less. Amortization Maturity Ending Balance Draw on First Lien Senior Secured Term Loan Refi Adjustment Cash Available for Debt Paydown for Second Lien Interest Expense LIBOR Floor Unionsef Expense LIBOR Floor Draw on First Lien Senior Secured Term Loan Refi Adjustment Second Lien Senior Secured Term Loan Beginning Balance Less. Amortization Less. Cash Floor Draw on First Lien Sonior Secured Term Loan Refi Adjustment LibOR Floor Unionsef Expense LibOR Floor Unionsef Expense Refi Informent Expense Refi Info	Beginning Balance Draw / (Paydown)										
Beginning Balance Less: Cash Flow Sweep Maturity Ending Balance Draw on First Lien Senior Secured Term Loan Reft Adjustment Cash Available for Debt Paydown for Second Lien Interest Expense LIBOR Floor Unused Expense Second Lien Senior Secured Term Loan Beginning Balance Less: Amortisment Second Lien Senior Secured Term Loan Beginning Balance Less: Amortisment Second Second Lien Senior Secured Term Loan Beginning Balance Less: Amortisment Interest Expense LIBOR Floor Unused Expense LIBOR Floor Unused Expense Reft Interest Expense	Interest Expense LIBOR Floor										
Draw on First Lien Senior Secured Term Loan Refi Adjustment Cash Available for Debt Paydown for Second Lien Interest Expense LIBOR Floor Unused Expense Second Lien Senior Secured Term Loan Beginning Balance Less: Amortization Less: Cash Flow Sweep Maturity Ending Balance Draw on First Lien Senior Secured Term Loan Refi Adjustment Interest Expense LIBOR Floor Unused Expense Refi LIBOR Floor LIBOR Floor LIBOR Floor	Beginning Balance Less: Amortization Less: Cash Flow Sweep Maturity										
Interest Expense LIBOR Floor Unused Expense Second Lien Senior Secured Term Loan Beginning Balance Less: Amortization Less: Amortization Essi: Cash Flow Sweep Maturity Ending Balance Draw on First Lien Senior Secured Term Loan Refi Adjustment Interest Expense LIBOR Floor Unused Expense Refi LIBOR Floor	Draw on First Lien Senior Secured Term Loan										
LIBOR Floor Unused Expense Second Lien Senior Secured Term Loan Beginning Balance Less: Amortization Less: Cash Flow Sweep Maturity Ending Balance Draw on First Lien Senior Secured Term Loan Refi Adjustment Interest Expense LIBOR Floor Unused Expense Refi Interest Expense Refi Interest Expense Refi Interest Expense Refi Interest Expense	Cash Available for Debt Paydown for Second Lien										
Beginning Balance Less: Amortization Less: Cash Flow Sweep Maturity Ending Balance Draw on First Lien Senior Secured Term Loan Refi Adjustment Interest Expense LIBOR Floor Unused Expense Refi Interest Expense	LIBOR Floor										
Draw on First Lien Senior Secured Term Loan Refi Adjustment Interest Expense LIBOR Floor Unused Expense Refi LIBOR Floor LIBOR Floor	Beginning Balance Less: Amortization Less: Cash Flow Sweep Maturity										
LIBOR Floor Unused Expense Refi Interest Expense Refi LIBOR Floor	Draw on First Lien Senior Secured Term Loan										
LIBOR Rate LIBOR Rate	Interest Expense LIBOR Floor Unused Expense Refi Interest Expense										
	LIBOR Rate LIBOR Rate										



Loan and Interest Calculation

						•				
	Month 2	Month 3	Month 4	Month 5	Yea Month 6	nr 8 Month 7	Month 8	Month 9	Month 10	Month 11
	WONTH 2	Month 3	WONTH 4	wionth 5	Month 6	Wonth 7	MOUTH 9	Month 9	Wonth 10	Month 11
SUMMARY SCHEDULE										
Ending Principal										
Revolver										
First Lien Senior Secured Term Loan Second Lien Senior Secured Term Loan										
Total Principal										
Interest										
First Lien Senior Secured Term Loan First Lien Senior Secured Term Loan - Commitment Fee										
Second Lien Senior Secured Term Loan										
Second Lien Senior Secured Term Loan - Commitment Fee										
Total Interest										
Total interest										
Principal Payments										
First Lien Senior Secured Term Loan - Amort										
First Lien Senior Secured Term Loan - CF Sweep First Lien Senior Secured Term Loan - Maturity										
Second Lien Senior Secured Term Loan - Majurity										
Second Lien Senior Secured Term Loan - CF Sweep										
Second Lien Senior Secured Term Loan - Maturity										
Revolver Draw / (Paydown) Total Principal Payments										
Cash Flow Sweep										
Cash Flow Sweep - First Lien Senior Secured Term Loan										
CASH FLOWS										
Cash Available to Optional Debt Paydown Cash Available to Debt Paydown										
Casn Available to Debt Paydown										
DEBT SCHEDULE										
Revolver Regioning Relance										
Beginning Balance Draw / (Paydown)										
Ending Balance										
Interest Expense LIBOR Floor										
Unused Expense										
First Lien Senior Secured Term Loan										
Beginning Balance Less: Amortization										
Less: Amortization Less: Cash Flow Sweep										
Maturity										
Ending Balance Prove on First Lion Senior Secured Torm Lean										
Draw on First Lien Senior Secured Term Loan Refi Adjustment										
Cash Available for Debt Paydown for Second Lien										
Interest Expense LIBOR Floor										
Unused Expense										
Second Lien Senior Secured Term Loan Beginning Balance										
Beginning Balance Less: Amortization										
Less: Cash Flow Sweep										
Maturity Ending Palence										
Ending Balance Draw on First Lien Senior Secured Term Loan										
Refi Adjustment										
Interest Expense										
LIBOR Floor Unused Expense										
Refi Interest Expense										
Refi LIBOR Floor										
LIBOR Rate										
LIBOR Rate										
Interest for Cap Interest Schedule										
Ticking Fee										
Draw										



Loan and Interest Calculation

Duration Total Interest

							Va	ar 9		
	Month 12	Month 1	Month 2	Month 3	Month 4	Month 5	Month 6	Month 7	Month 8	Month 9
SUMMARY SCHEDULE										
SUMMART SCHEDULE										
Ending Principal										
Revolver										
First Lien Senior Secured Term Loan Second Lien Senior Secured Term Loan										
Total Principal										
Total i illioipai										
Interest										
First Lien Senior Secured Term Loan										
First Lien Senior Secured Term Loan - Commitment Fee Second Lien Senior Secured Term Loan										
Second Lien Senior Secured Term Loan - Commitment Fee										
Revovler										
Total Interest										
Principal Payments										
First Lien Senior Secured Term Loan - Amort										
First Lien Senior Secured Term Loan - CF Sweep										
First Lien Senior Secured Term Loan - Maturity										
Second Lien Senior Secured Term Loan - Amort Second Lien Senior Secured Term Loan - CF Sweep										
Second Lien Senior Secured Term Loan - Maturity										
Revolver Draw / (Paydown) Total Principal Payments										
Total Principal Payments										
Cash Flow Sweep										
Cash Flow Sweep - First Lien Senior Secured Term Loan										
CASH FLOWS										
Cash Available to Ontional Dobt Baydown										
Cash Available to Optional Debt Paydown Cash Available to Debt Paydown										
DEBT SCHEDULE										
Revolver										
Beginning Balance										
Draw / (Paydown)										
Ending Balance										
Interest Expense										
LIBOR Floor										
Unused Expense										
First Lion Conjoy Conveyed Towns Loon										
First Lien Senior Secured Term Loan Beginning Balance										
Less: Amortization										
Less: Cash Flow Sweep										
Maturity Ending Balance										
Draw on First Lien Senior Secured Term Loan										
Refi Adjustment										
Cash Available for Debt Paydown for Second Lien										
Interest Expense										
LIBOR Floor										
Unused Expense										
Second Lien Senior Secured Term Loan										
Beginning Balance										
Less: Amortization										
Less: Cash Flow Sweep Maturity										
Ending Balance										
Draw on First Lien Senior Secured Term Loan										
Refi Adjustment										
Interest Expense										
LIBOR Floor										
Unused Expense										
Refi Interest Expense Refi LIBOR Floor										
NGII LIDON I IOOI										
LIBOR Rate										
LIBOR Rate										
Interest for Cap Interest Schedule										
Ticking Fee										
Draw Duration										
DuradUII										



Loan and Interest Calculation

									Year 10
	Month 10	Month 11	Month 12	Month 1	Month 2	Month 3	Month 4	Month 5	Month 6 Month 7
SUMMARY SCHEDULE									
Ending Principal Revolver									
First Lien Senior Secured Term Loan Second Lien Senior Secured Term Loan									
Total Principal									
Interest First Lien Senior Secured Term Loan									
First Lien Senior Secured Term Loan - Commitment Fee									
Second Lien Senior Secured Term Loan Second Lien Senior Secured Term Loan - Commitment Fee									
Revovler Total Interest									
Principal Payments									
First Lien Senior Secured Term Loan - Amort First Lien Senior Secured Term Loan - CF Sweep									
First Lien Senior Secured Term Loan - Maturity Second Lien Senior Secured Term Loan - Amort									
Second Lien Senior Secured Term Loan - CF Sweep Second Lien Senior Secured Term Loan - Maturity									
Revolver Draw / (Paydown) Total Principal Payments									
Cash Flow Sweep Cash Flow Sweep - First Lien Senior Secured Term Loan									
CASH FLOWS									
Cash Available to Optional Debt Paydown Cash Available to Debt Paydown									
DEBT SCHEDULE									
Revolver									
Beginning Balance Draw / (Paydown)									
Ending Balance									
Interest Expense LIBOR Floor									
Unused Expense									
First Lien Senior Secured Term Loan Beginning Balance									
Less: Amortization Less: Cash Flow Sweep									
Maturity Ending Balance									
Draw on First Lien Senior Secured Term Loan Refi Adjustment									
Cash Available for Debt Paydown for Second Lien									
Interest Expense LIBOR Floor									
Unused Expense									
Second Lien Senior Secured Term Loan									
Beginning Balance Less: Amortization									
Less: Cash Flow Sweep Maturity									
Ending Balance Draw on First Lien Senior Secured Term Loan Refi Adjustment									
Interest Expense									
LIBOR Floor Unused Expense									
Refi Interest Expense Refi LIBOR Floor									
LIBOR Rate LIBOR Rate									
LIBON NAIO									

Interest for Cap Interest Schedule Ticking Fee Draw Duration Total Interest



Loan and Interest Calculation

SUMMARY SCHEDULE Printip Principal Resolute First Len Sevice Secured Term Loan Second Len Sevice Secured Term Loan Second Len Sevice Secured Term Loan - Commitment Foo Second Len Sevice Secured Term Loan - Commitment Foo Second Len Sevice Secured Term Loan - Ament First Len Sevice Secured Term Loan George Terd Sevice Se		Month 8	Month 9	Month 10	Month 11	Month 12	
Scord Line Senior Secured Term Loan Second Line Senior Secured Term Loan First Line Senior Secured Term Loan First Line Senior Secured Term Loan Second Line Senior Secured Term Loan First Line Senior Secured Term Loan Second Line Senior Secured Term Loan First Line Senior Secured Term Loan Second Line Senior Secured Senior Secured Term Loan S	SUMMARY SCHEDULE						
Interest Secured Torm Loan - Commitment Foo Secured Torm Loan - Commitment Foo Secured Lam - Commitment Foo Secured Torm Loan - Commitment Foo Secured Torm Loan - Amort - Fort Lam - Series Secured Torm Loan - Amort - Fort Lam - Series Secured Torm Loan - Amort - Fort Lam - Series Secured Torm Loan - Amort - Secured Lam - Commitment Foo Secured Lam - Secu	Revolver First Lien Senior Secured Term Loan Second Lien Senior Secured Term Loan						
Second Lein Service Secured Term Loan - Commitment Fee (Earlier Ford) Ford Lein Face Ford Content Ford Lein Service Secured Term Loan - Amont First Lein Service Secured Term Loan - CF Sveep First Lein Service Secured Term Loan - CF Sveep Second Lein Service Secured Term Loan - CF Sveep Second Lein Service Secured Term Loan - CF Sveep Second Lein Service Secured Term Loan - CF Sveep Second Lein Service Secured Term Loan - Maturity Second Lein Service Secured Term Loan - Maturity Second Lein Service Secured Term Loan - CF Sveep Second Lein Service Secured Term Loan - Maturity Second Lein Service Secured Term Loan - Maturity Second Lein Service Secured Term Loan - Maturity Secured Secured Secured Term Loan - Maturity Secured Secured Secured Term Loan - Maturity Secured	Interest First Lien Senior Secured Term Loan First Lien Senior Secured Term Loan - Commitment Fee						
First Len Senich Sectured Term Loan - Amort Second Len Senich Sectured Term Loan - CF Sweep Second Len Senich Sectured Term Loan - Amort Second Len Senich Sectured Term Loan - Amort Second Len Senich Sectured Term Loan - CF Sweep Roordwo Draw / (Paydown) Total Principal Payments Cash Fow Sweep Cash Fow Sweep - First Lien Senich Sectured Term Loan CASH FLOWS Cash Row Sweep - First Lien Senich Sectured Term Loan CASH FLOWS Cash Available to Optional Debt Paydown Cash Available to Dott Paydown DEST SCHEDULE Revolver Beginning Balance Interest Expanse LEGOR Foor LENGA Foor Less Cash Flow Sweep Maturity Balance Less Cash Flow Sweep Less Cash Flow Sweep Maturity Balance Less Cash Flow Sweep Maturity Balance Less Cash Flow Sweep Less Cash Flow Sweep Maturity Balance Less Cash Flow Sweep Less Cash Flow Flow Less Cash Cash Cash Cash Cash Cash Cash Ca	Second Lien Senior Secured Term Loan - Commitment Fee Revovler Total Interest						
Total Principal Payments Cash Flow Sweep Cash Flow Sweep - First Lien Senior Secured Term Loan CASH FLOWS Cash Available to Optional Date Paydown Cash Available to Debr Paydown DEBT SCHEDULE Revolver Beginning Balance Demy / (Paydown) Ending Balance LIBOR Floor Unused Expense LIBOR Floor Unused Flow Sweep Material Flow Sweep Material Flow Sweep Material Flow Sweep Material Floor Unused Flow Floor Unused	First Lien Senior Secured Term Loan - Amort First Lien Senior Secured Term Loan - CF Sweep First Lien Senior Secured Term Loan - Maturity Second Lien Senior Secured Term Loan - Amort Second Lien Senior Secured Term Loan - CF Sweep Second Lien Senior Secured Term Loan - Maturity						
Cash Available to Optional Debt Paydown DEBT SCHEDULE Revolver Beginning Balance Draw / Paydown) DEBT SCHEDULE Revolver Beginning Balance Draw / Paydown) Interest Expense LIBOR Floor Unused Expense Beginning Balance Less: Amortization Less: Cash Flow Sweep Beginning Balance Less: Amortization Less: Amortization Less: Amortization Less: Amortization Less: Amortization Less: Cash Flow Sweep Interest Expense LIBOR Floor Unused Expense Cash Available for Debt Paydown for Second Lien Interest Expense LIBOR Floor Unused Expense Beginning Balance Less: Amortization Less: Cash Flow Sweep Maturity Maturity Maturity Maturity Maturity Maturity Maturity Maturity LIBOR Floor Unused Expense LIBOR Floor Unused Expense LIBOR Floor Unused Expense Refining Balance Draw on First Lien Senior Secured Term Loan Refining Balance Draw on First Lien Senior Secured Term Loan Refining Balance Less: Amortization Unused Expense Halling Balance Less: Amortization Libor Floor Unused Expense Refining Balance Libor Floor Unused Expense Refining Balance Libor Floor Unused Expense Refining Floor Re	Total Principal Payments Cash Flow Sweep						
DEBT SCHEDULE Revolver Beginning Balance Draw / Poydown) Ending Balance Draw / Poydown Ending Balance LIBOR Floor Unused Expense LIBOR Floor Unused Expense LIBOR Floor Draw on First Lien Senior Secured Term Loan Beginning Balance Less: Cash Flow Sweep Maturity Draw on First Lien Senior Secured Term Loan Refi Adjustment Cash Available for Debt Paydown for Second Lien Interest Expense LIBOR Floor Unused Expense Less: Cash Flow Sweep Maturity Maturity Interest Expense LIBOR Floor Unused Expense Less: Cash Flow Sweep Maturity Maturity Maturity Less: Cash Flow Sweep Maturity Maturity LIBOR Floor Unused Expense Less: Cash Flow Sweep Maturity Maturity Less: Cash Flow Sweep Maturity Less: Cash Flow Sweep Maturity Less: Cash Flow Sweep Maturity Less: Cash Flow Secured Term Loan Refi Adjustment Libor Refor Libor Raite L							
Revolver Beginning Balance Draw / (Feydown) Ending Balance Interest Expense LIBOR Floor Unused Expense LIBOR Floor Unused Expense Lass: Amortization Lass: Cash Flow Sweep Maturity Cash Available for Debt Paydown for Second Lien Interest Expense LIBOR Floor Unused Expense Ending Balance Draw on First Lien Senior Secured Term Loan Ref Adjustment Cash Available for Debt Paydown for Second Lien Interest Expense LIBOR Floor Unused Expense Less: Amortization Lass: Cash Flow Sweep Maturity Ending Balance Less: Amortization Lass: Cash Flow Sweep Maturity Ending Balance Less: Amortization Less: Cash Flow Sweep Maturity Ending Balance Less: Amortization Less: Cash Floor Unused Expense LIBOR Floor Unused Expense Refi Interest E	Cash Available to Debt Paydown						
Interest Expense LIBOR Floor Unused Expense LIBOR Floor Unused Expense Exist Lien Sentor Secured Term Loan Beginning Balance Less: Amortization Less: Cash Flow Sweep Maturity Ending Balance Draw on First Lien Sentor Secured Term Loan Refi Adjustment Cash Available for Debt Paydown for Second Lien Interest Expense LIBOR Floor Unused Expense Second Lien Sentor Secured Term Loan Beginning Balance Lien Sentor Secured Term Loan Beginning Balance Lien Sentor Secured Term Loan Beginning Balance Draw on First Lien Sentor Secured Term Loan Refi Adjustment Interest Expense LIBOR Floor LIBOR Floor LIBOR Rate LIBOR Floor Refi Interest Expense	Revolver Beginning Balance						
First Lien Senior Secured Term Loan Beginning Balance Less: Amortization Less: Cash Flow Sweep Maturity Ending Balance Draw on First Lien Senior Secured Term Loan Reff Adjustment Cash Available for Debt Paydown for Second Lien Inlierset Expense LIBOR Floor Unused Expense LIBOR Floor Unused Expense Less: Amortization Less: Cash Flow Sweep Maturity Ending Balance Draw on First Lien Senior Secured Term Loan Reff Adjustment Inlierset Expense Reff Inlierset Ex	Ending Balance Interest Expense						
Maturity Ending Balance Draw on First Lien Senior Secured Term Loan Refi Adjustment Cash Available for Debt Paydown for Second Lien Interest Expense LIBOR Floor Unused Expense Second Lien Senior Secured Term Loan Beginning Balance Less: Amortization Less: Cash Flow Sweep Maturity Ending Balance Draw on First Lien Senior Secured Term Loan Refi Adjustment Interest Expense LIBOR Floor Unused Expense Refi Interest Expense Refi LIBOR Rate LIBOR Rate LIBOR Rate LIBOR Rate LIBOR Rate LIBOR Rate Draw Duration	First Lien Senior Secured Term Loan Beginning Balance Less: Amortization						
Interest Expense LIBOR Floor Unused Expense Second Lien Senior Secured Term Loan Beginning Balance Less: Amortization Less: Cash Flow Sweep Maturity Ending Balance Draw on First Lien Senior Secured Term Loan Refi Adjustment Interest Expense LIBOR Floor Unused Expense Refi Interest Expense Refi LIBOR Floor LIBOR Rate LIBOR Floor Interest for Cap Interest Schedule Ticking Fee Draw Duration	Maturity Ending Balance Draw on First Lien Senior Secured Term Loan						
Second Lien Senior Secured Term Loan Beginning Balance Less: Amortization Less: Cash Flow Sweep Maturity Ending Balance Draw on First Lien Senior Secured Term Loan Refi Adjustment Interest Expense LIBOR Floor Unused Expense Refi Interest Expense Refi Interest Expense Refi LIBOR Floor LIBOR Rate LIBOR Rate Interest for Cap Interest Schedule Ticking Fee Draw Draw Duration	Interest Expense LIBOR Floor						
Ending Balance Draw on First Lien Senior Secured Term Loan Refi Adjustment Interest Expense LIBOR Floor Unused Expense Refi Interest Expense Refi LIBOR Floor LIBOR Rate LIBOR Rate LIBOR Rate Draw Draw Duration	Second Lien Senior Secured Term Loan Beginning Balance Less: Amortization Less: Cash Flow Sweep						
LIBOR Floor Unused Expense Refi Interest Expense Refi LIBOR Floor LIBOR Rate LIBOR Rate LIBOR Rate Discrept Fee Draw Duration	Ending Balance Draw on First Lien Senior Secured Term Loan						
Interest for Cap Interest Schedule Ticking Fee Draw Duration	LIBOR Floor Unused Expense Refi Interest Expense						
Ticking Fee Draw Duration	LIBOR Rate LIBOR Rate						
	Ticking Fee Draw Duration						



CASINO PROJECT MODEL Estimated Cap Interest

INPUTS

Loan Principal Interest Rate Less HC Contingency
Principal that can be Capitalized

Total Debt Raised by Year 1 Total Debt Raised by Year 2

Year 1 Capitalized

Month 1 Capitalized Draw
Month 2 Capitalized Draw
Month 3 Capitalized Draw
Month 4 Capitalized Draw
Month 5 Capitalized Draw
Month 6 Capitalized Draw
Month 7 Capitalized Draw
Month 8 Capitalized Draw
Month 9 Capitalized Draw
Month 10 Capitalized Draw
Month 11 Capitalized Draw
Month 12 Capitalized Draw
Month 12 Capitalized Draw

Annual Interest

Year 2 Capitalized


Month 13 Capitalized Draw Month 14 Capitalized Draw Month 15 Capitalized Draw Month 16 Capitalized Draw Month 17 Capitalized Draw Month 18 Capitalized Draw Month 19 Capitalized Draw Month 20 Capitalized Draw Month 21 Capitalized Draw Month 22 Capitalized Draw Month 23 Capitalized Draw Month 24 Capitalized Draw

Annual Interest

6 Month Annual Interest

Interest Reserve

SCHEDULE



Month	First Lien Expenditures	Second Lien Expenditures	No of Months	First Lien	Second Lien Int Rate	Ann. Cap Interest	Interest Exp
Jan-15	Experialtares	Experialtares	NO OF MORE	int rate	int rate	Aim. Oup interest	Interest Exp
Feb-15							
Mar-15							
Apr-15							
May-15							
Jun-15							
Jul-15							
Aug-15							
Sep-15							
Oct-15							
Nov-15							
Dec-15							
Total Construction Costs							
Total Capitalized Interest 2015							
•							
Jan-16							
Feb-16							
Mar-16							
Apr-16							
May-16							
Jun-16							
Jul-16							
Aug-16							
Sep-16							
Oct-16							
Nov-16							
Dec-16							
Total Construction Costs							
Total Capitalized Interest 2016	24.14						
Grand Total Capitalized Interest	24 Months						




NOL and Tax Schedule

NOL SCHEDULE

Current Unused Balance Additional Projected Losses Unused Balance Base Limitation

FEDERAL INCOME TAX SCHEDULE





CASINO PROJECT MODEL
Capital Structure: No Competition - Average Case

	Amount	Rate
Cash		
First Lien Senior Secured Term Loan		
Second Lien Senior Secured Term Loan		
Equity		
Total Capitalization		
Credit Statistics		
Debt / EBITDA		
Debt / Total Capitalization		

	Amount	Rate
Cash		
First Lien Senior Secured Term Loan		
Second Lien Senior Secured Term Loan		
Equity		
Total Capitalization		
Credit Statistics		
Debt / EBITDA		
Debt / Total Capitalization		

	Amount	Rate
Cash		
First Lien Senior Secured Term Loan		
Second Lien Senior Secured Term Loan		
Equity		
Total Capitalization		
Credit Statistics		
Debt / EBITDA		
Debt / Total Capitalization		



